

HOME LOANS - GRANTS - COACHING - DOCUMENT CHECKLIST - APPLY NOW



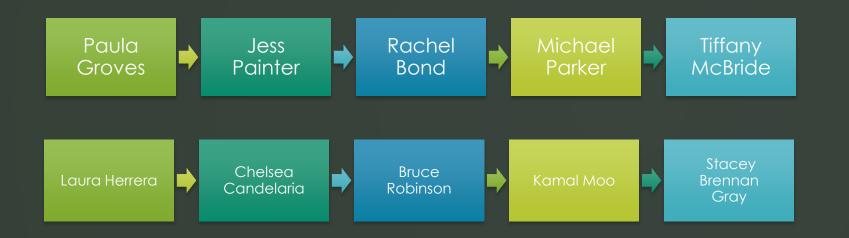
Equity Loan and Grant Program

Welcome to the City of Oakland Cannabis Equity Loan and Grant Program website. This program offers both grants and 0% interest four-year loans to Oakland Verified Equity Applicants who fulfill the program criteria. You may also sign up for the GRASS Business Coaching program.

HOW TO APPLY

Elevate Impact Cannabis Equity Program Services June 2023

Meet the Team – Elevate Impact Oakland





Elevate Equity Program Goals

- Maximize loan and grant funds distributed to Oakland Social Equity Entrepreneurs
- Minimize the time it takes to distribute funds
- Provide Technical Assistance Services that supports good stewardship of funding and helps build long-term sustainable businesses



Apply @ ElevateImpactFunds.com

ELEVATE




Lost your password? Click here!

Did you forget your usemame? Your usemame is the email address provided in your grant agreement.



Questions? Click here to contact us ©2022 Elevate Impact



APPLICATION Apply for additional funding.

START A NEW

Apply Now

Your Dashboard

My Application

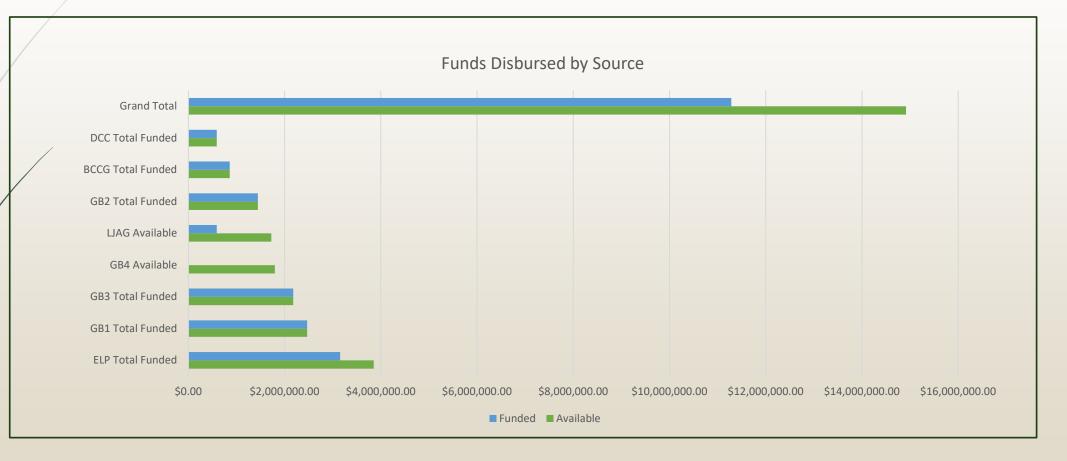
		Dasi	nboard My Application			
Questions			Document	s		
Business Profile (Questions		0/10 Governme	nt ID		0/1
State Demograph	hic Questions		0/9 General Do	ocuments		0/3
Budget			Affidavit			
Budget			0/1 Applicant	Authorization and Affidavit		0/1
		here (optional	estions before submission, j rm in the footer below.			
Applicatio	n Progress:					
Applicatio	n Progress:		Ē) E	G	
_		n - Application I		→ Application Sent to	↓ Legal Review Pending	→
Application in Process	↑ Application	n - Application I	In → Application Needs	→ Application Sent to	→ Legal Review	÷

Insurance Approval is Critical

- Make sure your documents meet the City of Oakland insurance requirements
- Submitting un-compliant documents can delay your grant/loan
- Insurance expires every six months, so make sure you stay up-to-date

TI CI B	HIS CERTIFICATE IS ISSUED AS A I ERTIFICATE DOES NOT AFFIRMATI ELOW. THIS CERTIFICATE OF INS	WAT VEL	TER Y OF	R NEGATIVELY AMEND, DOES NOT CONSTITU	Y AND EXTE	CONFERS	NO RIGHTS	UPON THE CERTIFICA	BY THE P	2023 ER. TH POLICIE
IN th	EPRESENTATIVE OR PRODUCER, AN IPORTANT: If the certificate holder in terms and conditions of the policy, ertificate holder in lieu of such endors	is ar cert	n ADI tain p	DITIONAL INSURED, the policies may require an e	policy	(ies) must b ment. A sta	e endorsed. tement on ti	If SUBROGATION IS A	WAIVED, s confer righ	ubject hts to t
	Proficate holder in neu of such endors DUCER	ena	nus		CONTA NAME: PHONE (A/C. No E-MAIL ADDRE	Ext): (408) 3	40-3423 eriwestins.co	FAX (AIC, No):	(408) 557	-0337
					ADDINE	<i></i>		IDING COVERAGE		NAIC #
					INSURE		Insurance Co			38920
INSU	RED				INSURE			Insurance Fund		35076
					INSURE		sive Insuance	e Company		
					INSURE					
					INSURE					
CO	VERAGES CER	TIEN	ATE	NUMBER:	INSURE	RF:		REVISION NUMBER:		
TR	IS IS TO CERTIEV THAT THE POLICIES	OF	INSU	RANCE LISTED BELOW HA	VE BEE	EN ISSUED TO	THE INSUR	ED NAMED ABOVE FOR	THE POLICY	Y PERI
Ð	DICATED. NOTWITHSTANDING ANY RE ERTIFICATE MAY BE ISSUED OR MAY I KCLUSIONS AND CONDITIONS OF SUCH	POLI	CIES.	LIMITS SHOWN MAY HAVE	OF AN ED BY BEEN F	REDUCED BY	PAID CLAIMS			HICH THE TERM
IN SR LYR	TYPE OF INSURANCE	INSD	WVD	POLICY NUMBER		(MM/DD/YYYY)	(MM/DD/YYYY)	EACH OCCURRENCE	\$ 1,000,0	00
								DAMAGE TO RENTED PREMISES (Ea occurrence)	s 100,000	
								MED EXP (Any one person)	s 1,000	-
Α		Υ				12/22/2022	12/22/2023	PERSONAL & ADV INJURY	s 1,000,0	
	GENL AGGREGATE UMIT APPLIES PER:							GENERAL AGGREGATE	\$ 2,000,0	00
	POLICY BECT LOC							PRODUCTS - COMPIOP AGG	§ Exclude	ed
_	OTHER:							COMBINED SINGLE LIMIT	5	0.0
	AUTOMOBILE LIABILITY							(Ea accident) BODILY INJURY (Per person)	s 1,000,0	00
с	ANY AUTO ALL OWNED SCHEDULED AUTOS SCHEDULED			05/06/2023	11/06/2023	BODILY INJURY (Per person) BODILY INJURY (Per accident)	5			
~		(0010012023		PROPERTY DAMAGE	s 100,000	0
	HIRED AUTOS AUTOS							(Per accident)	5	-
_	UMBRELLA LIAB OCCUR	_						EACH OCCURRENCE	\$	
	EXCESS LIAB CLAIMS-MADE							AGGREGATE	5	
	DED RETENTION \$								\$	
	WORKERS COMPENSATION AND EMPLOYERS' LIABILITY							PER OTH- STATUTE ER		
в	AND EMPLOYERS' LABILITY Y/N ANY PROPRIETOR/PARTNER/EXECUTIVE Y/N OFFICER/MEMBER EXCLUDE0?					09/21/2022	09/21/2023	E.L. EACH ACCIDENT	s 1,000,0	
-	(Mandatory in NH)							E.L. DISEASE - EA EMPLOYEE		
_	If yes, describe under DESCRIPTION OF OPERATIONS below							E.L. DISEASE - POLICY LIMIT	s 1,000,0	00
DER	CRIPTION OF OPERATIONS / LOCATIONS / VEHICL	E . //	LCORE	101 Additional Remarks Schools	de march	a attached if ma				
The	City of Oakland, its councilmembers, dir	ecto	rs, of	ticers, employees, agents,	and vo	lunteers as a	dditional insu	ed.		
CE	RTIFICATE HOLDER				CANO	ELLATION				
	ALL THE REPORT OF									
	The City of Oakland, Special /				THE	EXPIRATION	DATE TH	ESCRIBED POLICIES BE EREOF, NOTICE WILL	BE DELIV	D BEFO
	Economic & Workforce Develo One Frank Ogawa Plaza	opme	ent De	epartment	ACC	ORDANCE WI	TH THE POLIC	Y PROVISIONS.		
	Oakland, CA 94612				AUTRO	RIZED REPRESE	NTATIVE			
	Canality, on 24012						THE REAL PROPERTY IN THE REAL PROPERTY INTERNAL PRO			
					Ke	offe				

Funds Disbursed vs Availability by Source



Funding Availability

Source	Available	Funded	Remaining Funds	Pipeline	Funds after Pipeline
ELP Total Funded	\$3,852,761.00	\$3,152,761.00	\$700,000.00	\$130,000.00	\$570,000.00
GB1 Total Funded	\$2,470,478.00	\$2,470,478.00	\$0.00	\$0.00	\$0.00
GB3 Total Funded	\$2,178,953.10	\$2,178,953.10	\$0.00	\$0.00	\$0.00
GB4 Available	\$1,796,838.75	0	\$1,796,838.75	\$960,000.00	\$836,838.75
LJAG Available	\$1,722,655.50	\$590,000.00	\$1,132,655.50	\$565,000.00	\$567,655.50
GB2 Total Funded	\$1,443,468.35	\$1,443,468.35	\$0.00	\$0.00	\$0.00
BCCG Total Funded	\$859,292.65	\$859,292.65	\$0.00	\$0.00	\$0.00
DCC Total Funded	\$590,000.00	\$590,000.00	\$0.00	\$0.00	\$0.00

Funding Pipeline

Funding Pipeline	6/2	21/2023	5/	7/2023	4/7/2023		
Туре	#	Amount	#	Amount	#	Amount	
Grants	185	\$5,591,953.10	174	5,151,953.10	173	\$5,121,953.10	
Loans	124	\$5,103,000.00	118	\$4,788,000.00	117	\$4,653,000.00	
GRANTS &	309	\$10,694,953.10	292	9,939,953.10	290	\$9,774,953.10	
Size	\$34,611		\$34,041		\$33,707		
Grantees	64		62		61		
Borrowers	70		69		69		

Equity Grants by Race and Gender

OAKLAND EQUITY GRANTS							
% of Total	Total #	Race *					
78.1%	50	African American/Black					
7.8%	5	Hispanic					
1.6%	1	Native American					
3.1%	2	Asian					
4.7%	3	Dual Other					
3.1%	2	DNR/Other					
1.6%	1	White					
98.4%	64						
% of Total	Total #	Gender					
39.1%	25	Female					
60.9%	39	Male					
100.0%	64						
* Categorized by listed race even if dual/other also specified.							

Equity Loans by Race and Gender

OAKLAND EQUITY LOANS							
% of Total	Total #	Race					
81.43%	57	African American/Black					
7.14%	5	Hispanic					
2.86%	2	White					
1.43%	1	Native American					
1.43%	1	Vietnamese					
5.71%	4	Dual/Other					
100.00%	70	Total					
% of Total	Total #	Gender					
30.00%	21	Female					
70.00%	49	Male					
100.00%	70	Total					
* Categorized by listed race when dual/other specified also specified.							

