
City of Oakland Department of Housing & Community Development

CONSOLIDATED ANNUAL PERFORMANCE AND EVALUATION REPORT



For Program Year July 1, 2022 – June 30, 2023

Table of Contents

CR-00 – Executive Summary	3
CR-05 – Goals and Outcomes	4
CR-10 - Racial and Ethnic composition of families assisted 91.520(a)	29
CR-15 – Resources and Investments 91.520(a)	32
CR-20 - Affordable Housing 91.520(b)	45
CR-25 - Homeless and Other Special Needs 91.220(d, e); 91.320(d, e); 91.520(c)	48
CR-30 - Public Housing 91.220(h); 91.320(j)	53
CR-35 - Other Actions 91.220(j)-(k); 91.320(i)-(j)	57
CR-40 - Monitoring 91.220 and 91.230	66
CR-45 - CDBG 91.520(c)	69
CR-50 - HOME 91.520(d)	71
CR-55 - HOPWA 91.520(e)	74
CR-58 – Section 3	75
CR-60 - ESG 91.520(g) (ESG Recipients only)	78
CR-65 - Persons Assisted-	81
CR-70 – ESG 91.520(g) - Assistance Provided and Outcomes	82
CR-75 – Expenditures	83
CR-80 – APPENDIX	86

CR-00 – Executive Summary

The Consolidated Annual Performance and Evaluation Report (CAPER) is a summary of the progress made by the City of Oakland to achieve goals identified in the City of Oakland 2020 – 2025 Five Year Consolidated Plan (Con Plan) and Fiscal Year (FY) 2022/23 Annual Action Plan (AAP) submitted to the United States Department of Housing & Urban Development (HUD). These Plans support activities to create and maintain decent affordable housing, suitable living environments, and the expansion of economic development principally to low- and moderate-income persons¹ as made possible by HUD funding awarded to the City under the following HUD formula grants:

- Community Development Block Grant (CDBG)
- HOME Investments Partnership (HOME)
- Emergency Solutions Grant (ESG), and
- Housing Opportunities for Persons with AIDS (HOPWA) Programs.

A total of \$14,878,146 in HUD /CPD grant funds awarded to the City under the 2022/23 CDBG, HOME, ESG and HOPWA programs and another \$11,325,941 under the 2021 HOME American Rescue Recovery (HOME ARP) awarded under Substantial Amendment to the 2021/22 AAP along with match, other resources, and COVID related funds to support the goals, objectives, priorities, and strategies as established in the 2020- 2025 Con Plan and 2022/23 AAP.

All goals and funded activities meet one of three mandatory national objectives to:

- 1. Benefit low- and moderate-income persons;
- 2. Aid in the prevention of slum and blight; or
- 3. Meet an urgent need.

The 2022/23 CAPER reports progress of the following priorities set in the 2022/23 AAP:

- 1. Affordable Housing
- 2. Homeless Solutions
- 3. Economic Development
- 4. Community Development/Public Services
- 5. Neighborhood Stabilization; and
- 6. Public Facilities Improvements/Infrastructure Improvements

Oakland HCD's 2023-2027 Strategic Action Plan refreshes City of Oakland's Department of Housing & Community Development 2021-2023 predecessor which offered actions aligned with the Committee to House the Bay Area (CASA)'s **Three "P"** Framework. This framework identifies new housing **production**, the **preservation** of existing affordable housing, and tenant **protections** as a three-pronged approach to address the region's housing crisis. Building on this, the 2023-2027 Strategic Action Plan centers racial equity in how the City of Oakland addresses the three Ps and administers its funds and programs, which also aligns with 2022/23 AAP priorities.

City of Oakland 3 2022/23 CAPER

_

¹ Established and authorized under Title 1 of the Housing and Community Development Act of 1974

- 1. Protection strategies are designed to prevent displacement and to ensure that low-income renters and homeowners have the information, tools, and support needed to remain in their homes in accordance with local and state laws.
- 2. Preservation entails maintaining the existing affordable housing stock, placing regulatory restrictions on existing buildings to ensure long-term affordability for residents. Such actions typically, but not always, include capital repairs to retain affordable housing infrastructure for both renters and low-income homeowners. Preservation strategies can also serve to preserve neighborhoods and ensure that long standing residents and community institutions are not displaced.
- 3. Production strategies provide new affordable housing opportunities through new construction of housing, provision of financing for first-time homebuyers to acquire an affordable home, and the provision of rental and operating subsidies that create affordability for low-income residents over the long term (see Table 4). These actionable production strategies are critical in addressing homelessness, displacement, and rent burdens for low-income households. HOME-ARP will help HCD reach its goals of providing permanent supportive housing for Oakland's chronically homeless through HCD's Homekey program.

Throughout the 2022/23 CAPER, accomplishments are compared to fiscal year 2022/23 AAP goals and priorities and that of the First Substantial Amendment to the 2021/22 AAP to add HOME ARP funds, and the First Substantial Amendment to the 2020/21 - 2024/25 Consolidated Plan to add "back up projects". The 2022/23 CAPER also reports on the continued COVID responses benefitting homeless low- and moderate-income residents of Oakland, and persons living with HIV/AIDS (PLWHA).

CR-05 – Goals and Outcomes

Progress the jurisdiction has made in carrying out its strategic plan and its action plan. 91.520(a)

This could be an overview that includes major initiatives and highlights that were proposed and executed throughout the program year.

Each year, the City of Oakland, as a U.S. Department of Housing and Urban Development (HUD) designated entitlement jurisdiction, compiles and publishes the CAPER, an annual report detailing the use of the City's CDBG, HOME, HOPWA, ESG funds, other resources, and associated accomplishments.

This CAPER covers expenditures and accomplishments for the third year of the Five-Year Consolidated Plan FY 2022-23. Information reported in this CAPER demonstrates City of Oakland efforts to manage funding and deliver affordable and safe housing, homeless housing and

services, and other community development projects and services to residents. It documents the many services, activities, and initiatives that improved Oakland resident's quality of life through the provision of decent housing, creating suitable living environments, and expanding economic opportunities principally for low-and moderate-income Oakland residents from July 1, 2022, through June 30, 2023.

Within the 2022/23 AAP the City aligns its <u>Housing Community Development (HCD) Strategic Action Plan</u> to the "3P" framework of Protection, Preservation and Production for affordable housing and the City of Oakland Permanent Access To Housing (PATH) Framework approach to addressing homelessness in Oakland from the six priorities established in the City's Five Year Con Plan and AAP: Affordable Housing, Homeless Solutions, Economic Development, Community Development Public Services, Public Facility/Infrastructure Improvements, and Neighborhood Stabilization.

Affordable Housing

Under the 3P Framework, the City produces new units of affordable housing, rehabilitates existing inventory of multi-family and owner-occupied affordable housing, and acquires and converts property to affordable housing. The City invests in the conversion of hotel/motel properties into housing for people experiencing homeless and provides various protection services to keep extremely low- to moderate-income Oakland residents housed.

Homelessness and housing affordability are top priorities for Oakland residents. To address these challenges, the City is carrying out a multi-pronged approach. The Housing and Community Development Department is addressing housing affordability issues through its "3P" framework: Protect Oaklanders from displacement; Preserve the existing affordable housing stock; and Produce new, deeply affordable housing units. The City of Oakland's overall FY 2022/23 Affordable Housing accomplishments are categorized below under the 3P Strategies:

Production:

Below is a list of projects that were completed or under construction during the program year.

Under the Production Strategy, the City of Oakland completed new construction of **55** units at the Cherry Hill Apartments/95th and International Boulevard site and new construction of another **215** units of affordable housing were underway by the end of the program year for three sites. With Homekey funds, two hotels/motels were acquired and converted to affordable housing with wrap-around services, increasing permanent supportive housing units by **79** for people experiencing chronic homelessness. A total of **643** affordable housing units received new funding commitments in FY 2022/23. Of the 643 units, 251 received finance commitments under the

City of Oakland 5 2022/23 CAPER

affordable housing NOFA process and 392 units received new financing commitments under the pipeline process. Details are provided in the Production Table below.

As of FY 2022/23, \$11.3M awarded to the City under the HUD/CPD 2021 HOME American Rescue Plan (ARP) grant is allocated to support:

- (1) 500 Lake Park Apartments (\$2.9M) [Predevelopment];
- (2) Coliseum Way (\$4.2M), a Homekey Round 2 project- Motel Conversion [Construction Underway]; and
- (3) Homekey Round 3 set-aside (\$4.2M) [Set-aside for future Homekey Projects]

Preservation:

Through Preservation Strategy activities, **6** units of existing affordable rental housing were rehabilitated at Peace Gardens. Fourteen (**14**) units were acquired at 1534-29th Avenue and Piedmont Place, through the Acquisition and Conversion to Affordable Housing (ACAH) program.

The City facilitated three programs for the provision of rehabilitation of **44** existing owner-occupied residential properties. The City offered to low- and moderate-income homeowners, 0-3% loans for up to \$150,000 for emergency home repairs, deferred maintenance, or code violation corrections and completed rehabilitation of **4** owner-occupied units. Grants up to \$15,000 were offered for lead-based paint remediation, accessibility improvements, and up to \$24,000 for wheelchair lifts. Under this program **16** units were completed. The City offered minor repairs including plumbing, carpentry, electrical, railings, grab bars, toilets, water heaters, doors, and locks, for elderly homeowners in the form of grants up to \$2,499, completing minor repairs for **24** owner-occupied homes.

Protection

In program year 2022/23, the City's anti-displacement & relocation programs served extremely low- to moderate-income residents of Oakland with code enforcement-related relocation assistance, financial assistance, information and referral, and limited case management to prevent anti-displacement or episodes of housing instability for Oakland residents.

168 beneficiaries received information and referral to prevent displacement for low-income renters. Staff worked with **123** tenants and property owners who received Notices of Violations (NOV), requiring for owner-paid relocation payments and assistance to residential tenants who are displaced due to city code enforcement activities.

City of Oakland 6 2022/23 CAPER

During FY 2022/23, in addition to providing code enforcement relocation financial assistance to **26** displaced households, another **97** tenants of the Coliseum Connection Apartments displaced by the 2023 January California Storm Disaster received one-time payments of \$500 to assist with the costs of having to immediately vacate their homes that became inhabitable due to the storm damage to the building. Starting in mid-February 2023, City of Oakland saw the need to redirect Emergency Solutions Grant, Boomerang, and Community Development Block Grant funds to provide light case management assistance to **106** displaced Coliseum Connection Apartment households.

Fair Housing activities facilitated by East Bay Community Law Center and partner agencies provided a total of **531** unduplicated tenants residing in Oakland with a wide array of legal services that included advice and counsel, document preparation and filing, and writing demand letters and providing advocacy by phone on behalf of tenants. They also provided direct representation for clients facing housing instability or homelessness related to eviction, health and safety issues, reasonable accommodations, landlord harassment, and Section 8 issues.

The City's Rent Adjustment Program held 23 community workshops and town halls to assist Oakland tenants and property owners around rent issues. City staff did on average 317 counseling sessions per month and processed 398 filed petitions. City staff also created the rent registry, a database of all existing rental units, to support the City's efforts in monitoring and compliance with its local ordinances around rent increases and evictions.

The City's Emergency Rental Assistance Program, launched in 2020 provided rental assistance, housing related legal services, outreach and other housing stability services targeted to extremely low- to moderate-income residents of Oakland impacted by COVID. As of March 31, 2022, ERAP received 12,978 applications for emergency rent assistance (11,481 unduplicated). Over 3,866 tenant applications have been paid as of June 30, 2023, with an average payment of \$12,755 per household. Of the 3,866 tenant applications paid to date, 1,223 were paid out within FY 2022/23 enabling Oakland tenants impacted by the COVID pandemic to stay housed. In addition to the 1,223 ERAP applications paid in FY 22/23, CDBG-CV funds supported payment of 335 applications for short-term emergency rental assistance to Oakland residents impacted by COVID. The average pay-out for CDBG-CV funded short term emergency rental of assistance was \$5,210 per household.

Finally, the City launched a Homelessness Prevention pilot program to provide wrap-around services to people most at-risk of experiencing homelessness. The official launch occurred at the end of June 2023. Implementation and accomplishments of the Homeless Prevention pilot program will be available in the CAPER report for FY 2023/24.

City of Oakland 7 2022/23 CAPER

Affordable Housing 2022/23 Accomplishments Compared to FY 2021/22

Production	2022/23		2021/22
Affordable Housing Activity	Number of Units/Fund Sources	Type of Units	Number of Units/Fund Sources
Completed New Construction	Cherry Hill Apartments / 95th & International Housing Partners, L.P. 55 units/1 site HOME and HOME Program Income	Affordable Rental/ Permanent Supportive Housing Units	Aurora Apartments - 657 W. MacArthur 44 units/1 site (HOME, Measure KK, Low- & Moderate- Income Housing Asset Fund (LMIHAF) Nova Apartments/Oak Hill 57 units/1 site HOME, LMIHAF, Measure KK Coliseum Place 59 units/1 site Measure KK Brooklyn Basin #3 130 units
Started New Construction	Total 215 units/ 3 sites Ancora 77 units/1 site AL Measure A1, MHP, NPLH, IIG, HCD Accelerator, & Private debt. 7th & Campbell 79 units/1 site Measure KK, AHTF, OHA PBV	Affordable Rental/ Permanent Supportive Housing Units	Total 398 units/ 3 sites Brooklyn Basin #4- 389-9 th Ave 124 units/1 site OHA Affordable Housing Set Aside funds Fruitvale Transit Village-B 181 units/1 site 95 th & International 55 units/1 site

West Grand &	
Brush	
59 units/1 site	
LMIHAF, AH Impact	
Fees, Jobs Housing	
Impact Fees, Meas-	
ure KK, LMIHAF	

Production (continued)	2022/23	Type of Units	2021/22
Affordable Housing Activity	Number of Units/Fund Sources		Number of Units/Fund Sources
Homekey Hotel/Motel Acquisition & Conversion to Affordable Housing	Total 79 units/2 sites Piedmont Place 45 units/1 site Homekey Permanent Sup-	Hotel/Motels converted to affordable housing for homeless	Total 85 units/2 sites Clifton Hall 63 units/1 site Inn at Temescal 22 units/site
	portive Housing (PSH) for the home- less		Homekey
	Kingdom Builders 34 units/1 site Homekey PSH for the home- less		
HOME American Rescue Plan (ARP)	Funds allocated to support Total of 136 units/4 Sites		N/A
For housing, services, and	130 umts/ 4 sites	Affordable	
shelter to individuals experi- encing homelessness and	500 Lake Park Apartments-New	rental;	
other vulnerable populations	construction 53 units	2 Homekey Projects	
	Coliseum Way Apartments 36-unit Motel conversion	Housing for Chronically homeless	
	Round 3 Homekey	Perm. Support- ive Housing for	
	Set aside 47 units permanent supportive housing	unhoused.	

City of Oakland 10 2022/23 CAPER

Production (continued) Affordable Housing Activity	2022/23	Type of Units	2021/22
Anordable housing Activity	Number of Units/Fund Sources		Number of Units/Fund Sources
Financing (City Funding Commitment)	Units/Fund Sources Total 643 units new finance commitments (9 sites) New Through NOFA (251): Mark Twain Homes 101 units/1 site Lake Merrit BART Senior Apartments 41 units/1 site East 12 th Street 109 units/1 site Pipeline Projects: 3050 International 76 units/1 site West Grand & Brush 59 units/1 site Friendship Senior Housing 50 units/1 site Longfellow Corner 72 units/1 site	Affordable Rental/Permanent Supportive Housing Units	
	75 units/1 site Agnes Memorial Senior Apartments 60 units/1 site		

Production (continued)	2022/23	Type of Units	2021/22
Affordable Housing Activity	Number of Units/Fund Sources		Number of Units/Fund Sources
First Time Homebuy- ers (FTHB)	0 Completed	First Time Homebuyers (FTHB)	3 FTHB
FTHB Class Enrollees	0 Completed	Households/ Attendees	Workshops post- poned due to COVID
FTHB Completion Certificates	0 Completed	Households/ Attendees	Referred to other HUD certified FTHB workshops
CalHome ADU/JADU Loan Program	0 Completed 0 Loans	Assist home- owners with deferred loans to rehab illegal ADU units, or to construct new ADU units.	Made 30 loans to assist homeowners to rehabilitate existing units, or to construct new ADU/JADU units.

	2022/23		2021/22
Preservation Affordable Housing Activity	Number of Units/Fund Sources	Types of Units	Number of Units/Fund Sources
Completed Rehabilitation of rental housing	6 units (2 sites) Peace Gardens 6 units/2 buildings	Low Income house- holds at or below 60% of AMI	143 units/3 sites Frank G. Mar 119 units/1 Site Measure KK Fruitvale Studios 24 Units/1 site Measure KK
Completed Acquisition and Conversion to Affordable Housing	14 units /1 sites 1534-29 th Avenue 14 units (1 site) (acquired) Measure KK	Affordable Rental Low-income house- holds at or below 80% of AMI	122 units/ 4 sites Shadetree 25 units/ 1 site Measure KK 2000-36 th Avenue 55 units/1 site Measure KK 36 th Avenue Apartments 25 units/1 site MacArthur Apartments 17 units/1 site
Access Improvement grants/Owner-occupied and Rental & Lead Paint Remediation	16 Completed	Disabled House- holds & Very Low- Income Households with Children Aged 6 & Under	14 Completed
Owner Occupied for Emergency Repair/ Home Maintenance Improvement Program Minor Home Repairs	4 Completed 24 Completed	Houses/House- holds Houses	10 Completed 36 Houses

City of Oakland 13 2022/23 CAPER

	2022/23		2021/22
Protection	Number of		Number of
Affordable Housing	Units/Fund Sources		Units/Fund
Activity		Types of Units	Sources
Information and Refer-	168	Low- and	834
ral/Case Management to		moderate-income	
prevent displacement and		Individuals	
homelessness			
Relocation Information,	123	Low- and	99
Referral and Financial As-		moderate-income	
sistance		Individuals	
Fair Housing	531	Legal services &	278
		representation for	
		housing stability	
		and homeless pre-	
		vention-Units of	
		Service	
Homeless Prevention	0	Low-income Indi-	Program not
Pilot Program	Program launched	viduals at risk of	available for
	in June of 2023	homelessness	FY 21/22
Rent Adjustment Program	23	Workshops	12
	398	Petitions	307
	317/month	Counseling sessions	306/month
Emergency Rental	1,223 households	Low-income tenant	2,142 households
Assistance Program	up to 18 months of	households	assisted with rental
	assistance	impacted during	assistance
		COVID - Financial	
	335 households	Assistance	
	up to 6 months		
	assistance		

City of Oakland 14 2022/23 CAPER

Public Housing/Affordable Housing - Oakland Housing Authority

The Oakland Housing Authority (OHA) provides various types of affordable housing programs to the citizens of Oakland. OHA administers traditional public housing and housing choice voucher programs on behalf of the Department of Housing and Urban Development (HUD) in addition to various non-traditional local housing programs because OHA is a participant in HUD's Moving To Work (MTW) demonstration program. MTW allows OHA the flexibility to create innovative local programs based on the needs of the community. OHA administers several special purpose voucher programs such as VASH, Mainstream, Emergency Housing Vouchers, and Family Unification Program (FUP) to serve specific populations such as veterans, those suffering with mental or other disabilities, individuals that are homeless, or at risk of homelessness, and foster youth. Additionally, OHA uses its funding and MTW flexibility to partner with developers using Low Income Housing Tax Credits to create additional affordable housing. In this program year, a total of **12,906** households were served with vouchers, leases, and other programs through OHA.

The chart below summarizes public housing development and households served with the inventory of the OHA portfolio of housing types across the various programs. Detailed information on OHA's affordable housing activities can be found in OHA's <u>Annual MTW Report</u> which is located on OHA's website: <u>www.oakha.org</u>.

City of Oakland 15 2022/23 CAPER

Public Housing 2022/23 Accomplishments Compared to Prior Year

Oakland Housing Authority Housing Activity	FY 2022/23	FY 2021/22
AFFORDABLE HOUSING PRODUCTION (units)	2022/23	2021/22
Acquisition/Began Rehabilitation	65	0
Completed Construction/Rehabilitation	130	151
MTW PUBLIC HOUSING (average households served per month)	195	151
VOUCHER (SECTION 8) AND OTHER HUD PROGRAMS (average househousehousehousehousehousehousehouse	olds served	
per month)		
Moving to Work (MTW) Housing Choice Vouchers		
General MTW Housing Choice Voucher (HCV)	11,262	11,441
Non-MTW Tenant-Based Assistance		
Veterans Affairs Supportive Housing (VASH)	303	300
Mainstream	186	212
Family Unification Program (FUP)	45	12
Tenant Protection Vouchers	15	236
Other HUD Programs		
Shelter plus Care (S+C)	331	274
Moderate Rehabilitation (Mod Rehab)	143	141
TOTAL VOUCHERS AND OTHER HUD PROGRAMS	12,285	12,616
MTW LOCAL PROGRAMS (average households served per month)		
Parents and Children Together (PACT)	6	13
Local Housing Assistance Program (LHAP)	10	13
Sponsor-based Housing Assistance Program (SBHAP)	114	151
Building Bridges SRO	150	152
Building Bridges THP+	11	25
Building Bridges CalWORKs	9	24
Oak Groves Disposition Transition	149	149
Building Bridges Key To Home	23	5
Tax Credit Units	149	149
TOTAL LOCAL PROGRAMS	621	681
TOTAL MTW VOUCHER AND LEASE PROGRAMS*	12,906	13,448

Hunger & Homeless Solutions (Protection)

The City of Oakland provided various hunger and homeless services to extremely low-, low- and moderate-income residents of Oakland. Under the Hunger Program, the City sponsored its 31st Annual Day Of Thanks (Thanksgiving Dinner), serving **3,100** low-income families, seniors and persons experiencing homelessness in Oakland.

614 homeless residents were provided over 57,777 bed-nights of overnight shelter. Of the 614 shelter clients, **123** homeless residents were provided rapid rehousing. 147 moved to permanent housing or other permanent destinations and 221 to Transitional Housing (TH) or temporary destinations.

784 people received Transitional Housing (TH) and services. Of the 784 TH clients, **457** (58%) exited to Permanent Housing (PH).

Throughout the Oakland Eligible Metropolitan Statistical Area approximately **1,453** received support services; and **5,935** received information and referral services; **60** households were assisted with Short Term Rent Mortgage Utility (STRMU) assistance; **62** with other types of housing subsidy assistance and **15** with HIV/AID housing placements.

The Homeless Mobile Outreach Program (HMOP) prioritized connecting with **5,194** unsheltered individuals living on the streets of Oakland. Approximately **16,423** units of harm reduction supplies including food, water, hygiene kits, personal protection equipment (PPE) were distributed, allowing the provision of street-based services to thousands of unduplicated, unsheltered persons living in homeless encampments, in their vehicles, or on the streets. Outreach efforts served an average of **432** homeless residents **monthly**.

Oakland PATH Rapid Rehousing Initiative (OPRI) successfully housed **236** formerly homeless Oakland residents from the following populations through rapid rehousing (housing subsidies and support services to obtain and maintain housing):

- homeless living in encampments (92)
- homeless youth (21)
- homeless families (123)

Hunger & Homeless 2022/23 Accomplishments Compared to Prior Year

Hunger & Homeless Activity	2022/23		2021/22
	Number of Units	Type of Units	Number of Units
Overnight Shelter	614	Homeless Individuals	687
Rapid Rehousing Assistance	359	Homeless Individuals	326
Supportive Housing & Services	784	Families Singles	481
Exited Homelessness to Transitional Housing (TH) or Permanent Housing (PH)	147 to PH 221 to TH	Homeless Individuals	172 to PH
Exited Transitional Housing to Permanent Housing	457	Households Individuals	164
Added HIV/AIDS Housing	0	Housing Units	0
HIV/AIDS Short Term Rental Mortgage Utility Assistance	60	People living with HIV/AIDS	83
HIV/AIDS Housing Subsidy Assistance	62	People living with HIV/AIDS	109
HIV/AIDS Permanent Hous- ing Placements	15	People living with HIV/AIDS	9
Street Outreach/Harm Reduction Supplies*	16,423	Harm Reduction Kits Distributed	14,218
Homeless Encampment Services	5,124	Homeless Individuals	287
Food Distribution/Hot Meals	3,100	Low- moderate- income individuals	7,700

Economic Development

For program year 2022/23, Economic Development activities benefitted **386** businesses with technical assistance, information, and referrals. **24** of the 371 businesses serving low- and moderate-income areas, received loans under the Commercial Lending program operated by Main Street Launch. **176** jobs were created and/or retained through services provided under the City's Neighborhood Business Assistance Center Program and Main Street Launch.

Economic Development 2021/22 Accomplishments Compared to Prior Year

Economic Development Activity	2022/23		2021/22
	Number of Units	Type of Units	Number of Units
Financial Assistance (Loans)	24	Businesses	20
Technical Assis- tance/Trade Classes/In- struction	386	Businesses & Con- struction Workers	661

COVID Related Activities:

Starting in 2020, the City of Oakland received five U.S. Department of Housing & Urban Development Coronavirus Aid, Relief, & Economic Security Act allocations (including CDBG-CV (Round 1 & 3), ESG-CV (Round 1 & 2) and HOPWA-CV (Round 1)) to prepare for, prevent and respond to Coronavirus impacts. Award totals are provided below.

CDBG-CV, HOPWA-CV and ESG-CV COVID-Related services continued throughout FY 2022/23 for **1,963** beneficiaries, providing housing stabilization, emergency rental assistance, rapid rehousing and other activities responding to coronavirus impacts for homeless low- to moderate-income Oakland residents and persons living with HIV/AIDS transitioning out of Operation Roomkey motel rooms to permanent housing.

From FY 2020/21 through FY 2022/23, the City received a net total of \$58.2M in U.S. Treasury and California Housing & Community Development (HCD) funds under the ERAP I, ERAP II, ERAP II Reallocation, State Rental Assistance Round 2 (SRA2), and State Cash Flow Loan (CFL) allocations. Of that \$58.2M, \$50.4M was allocated for direct rental assistance. The City's ERAP provided rental assistance (up to 18 months), housing related legal services, outreach, and other housing stability services to extremely low- to moderate-income residents of Oakland, targeting families earning 30 percent and below the area median income.

Of that \$58.2M in total aid, in FY 2022/23 the City received two U.S. Treasury ERAP II Reallocation awards for a total of \$1,003,484.83 and a State Cash Flow Loan of \$13,641,870 (offset by ERAP II Reallocations) for a net total of \$12.6M.

With the \$12.6M awarded in FY 2022/23, Bay Area Community Services and Eviction Defense Center (two of the eight ERAP Partner agencies) continued processing waitlisted ERAP applicants, providing **1,223** extremely low and low-income households with emergency rental assistance to keep them housed.

COVID Related 2022/23 Accomplishments Compared to Prior Year

CARES ACT RE- SOURCES (HUD/CPD, ERAP, &	Number of Units Persons Served 2022/23	Type of Units	Number of Units Persons Served 2021/22
ESG-CV \$21,564,092	1,622	1,622 homeless persons impacted by or during COVID received emer- gency shelter services, rapid re- housing services, homelessness pre- vention, and increased access to hygiene sta- tions.	2,000
HOPWA-CV \$447,972	6	Persons living with HIV/AIDS received Roomkey Rent Assistance and HIV/AIDS Housing Services to respond to and prevent COVID.	Program underway
CDBG-CV \$8,245	335	Extremely low- to moderate-income renters received short-term emergency rental assistance (up to 6 months), housing stability services, housing related legal services, outreach and ERAP applicant waitlist follow-ups to keep housed, Oaklanders affected by COVID impacts and were at risk of becoming displaced.	Program underway
ERAP I, ERAP II, SRA2, Cash Flow Loan (CFL) Net \$58,239,197.83	1,223	Keep Oakland residents housed by targeting families earning 30% and below the median income, also serving households with 80% AMI and below with emergency rental assistance, legal services, outreach, and other services to stabilize housing for the most vulnerable at risk of displacement due to or during the COVID pandemic.	2,142

Comparison of the proposed versus actual outcomes for each outcome measure submitted with the consolidated plan and explain, if applicable, why progress was not made toward meeting goals and objectives. 91.520(g)

Categories, priority levels, funding sources and amounts, outcomes/objectives, goal outcome indicators, units of measure, targets, actual outcomes/outputs, and percentage completed for each of the grantee's program year goals.

City of Oakland 21 2022/23 CAPER

Accomplish	ments Associat	ed With a Sing	le Strategic Plan	Goal			
GOAL	CATEGORY	FUNDING SOURCE & AMOUNT	OUTCOME INDICATOR	OUTCOME UNIT OF MEASURE	OUTCOME EXPECTED - PROGRAM YEAR	OUTCOME ACTUAL - PROGRAM YEAR	PERCENT COMPLETE
Affordable Housing	Affordable Housing Public Hous- ing	HOME: \$ 5,018,636 CDBG: \$ 2,159,996 Program In-	Public service activities for Low/Moderate Income Housing Benefit	Household Assisted	425	1,626	382%
	Non-Home- less Special Needs	come \$850,000 HOPWA \$3,391,991	Rental Units Constructed	Household housing Unit	286	55	19%
	HIV/AIDS	\$2,400,000	Rental Units Rehabili- tated/Converted	Household housing Unit	36	114	316%
	Non-Home- less Special Needs	Measure KK - Production	Homeowner Housing Rehabili- tated	Household housing Unit	84	44	52%
		\$6,826,142 Affordable Housing Trust	Direct Financial Assistance to Homebuyers	Households Assisted	16	0	0
		Funds Boom- erang	Rapid Re-hous- ing/ Tenant Based Rental Assistance	Households Assisted	116	359	309%
		\$2,714,524 Affordable Jobs Housing Impact Fee	Housing for people with HIV/AIDS Added	Household Housing Unit	18	0	0%
		\$1,202,605 Affordable Housing Impact Fee	# of STRMU HIV/AIDS	Households Assisted	28	60	214%
		\$3,900,000 Excess Redevelopment Bond fund					
	Public Housing	Oakland Housing Au- thority	Public Housing	Households	12,000	12,906	107%

GOAL	CATEGORY	FUNDING SOURCE & AMOUNT	OUTCOME INDICATOR	OUTCOME UNIT OF MEASURE	OUTCOME EXPECTED - PROGRAM YEAR	OUTCOME ACTUAL - PROGRAM YEAR	PERCENT COMPLETE
Homeless	Homeless- ness	CDBG: \$1,480,805	Perm Supportive Housing	Households Assisted	360	136	38%
		ESG: \$651,499	Supportive Housing/Transi- tional Housing	Households Assisted	334	784	234%
		General Purpose-Funds Supportive Housing Program (CoC)	Public Facility or Infrastructure Ac- tivities other than Low/Moderate Income Housing Benefit	Persons Assisted	300	300	100%
			Overnight Shelter	Persons Assisted	550	614	112%
			# homeless per- sons overnight shelter	Persons Assisted	650	687	125%
			# of rapid rehous- ing/ tenant based rental assistance (PATH/HOPWA)	Households Assisted	216	359	166%
			# of Housing for People with HIV/AIDS added	Household Housing Unit	18	0	0%
			Public Facility or Infrastructure Ac- tivities for Low/Moderate Income Housing Benefit	Household Assisted	475	300	63%
			# of HIV/AIDS Permanent hous- ing Placement	Household Housing Unit	20	15	75%
			Public service activities other than Low/Moderate Income Housing Benefit	Persons Assisted	4200	5134	122
Economic Development	Non-Housing Community	CDBG: \$610,858	Technical Assistance	Business Assisted	170	386	227%
	Development		Financial Assistance	Business Assisted	25	24	96%
			# of Jobs created/ retained	Jobs	65	176	271%

City of Oakland 23 2022/23 CAPER

GOAL	CATEGORY	FUNDING SOURCE & AMOUNT	OUTCOME INDICATOR	OUTCOME UNIT OF MEASURE	OUTCOME EXPECTED - PROGRAM YEAR	OUTCOME ACTUAL - PROGRAM YEAR	PERCENT COMPLETE
Community Development	Community Development	CDBG: \$1,109,268	Fair Housing	Persons Assisted	168	173	103%
Public Services			Public service activities other than low/mod housing benefit	Persons Assisted	4,300	4,469	104%
			Homeless Prevention	Persons Assisted	150	0	0%
Neighborhood Stabilization	Non-Home- less Special Needs	CDBG \$492,000	# of Housing Code Enforce- ment Relocation	Households Assisted	20	123	615%
			Anti- Displacement In- formation & Referral	Households Assisted	400	168	42%

CARES ACT UPDA	TES FOR CDBG-C	/, ESG-CV, HOPWA CV				
PROGRAM	SOURCE/ AMOUNT	CATEGORY	OUTCOME INDICATOR	22/23 GOALS	22/23 OUTCOMES	PERCENT COMPLETE
CDBG-CV	CARES ACT- \$8,245,435	Special needs housing, rental assistance and other activities that prepare for, prevent, respond to COVID impacts.	Number of Households to receive Housing Sta- bility, Housing Related Legal Services and Outreach for the Emergency Rental Assistances Program (ERAP).	266	335	125%
ESG-CV	CARES ACT - \$21,564,092	With ESG-CV, we provide homeless prevention, rapid rehousing, emergency shelter and street outreach to prepare for, prevent, and respond to COVID19 Impacts	With ESG-CV, we provide homeless prevention, rapid rehousing, emergency shelter and street outreach to prepare for, prevent, and respond to COVID19 Impacts	1,500	1,622	108%

HOPWA-CV	CARES ACT - \$447,972	With HOPWA-CV we will provide Information and Referral for PLWA, housing and support services for people living with HIV/AIDS and their family members; Housing Assistance, Short-Term Rent Mortgage and Utility (STRMU) assistance Rental Assistance to home-less people with HIV/AIDS that are transitioning to permanent housing, out of Operation Homekey Motel Rooms	With HOPWA-CV we will provide Information and Referral for PLWA, housing and support services for people living with HIV/AIDS and their family members; Housing Assistance, Short-Term Rent Mortgage and Utility (STRMU) assistance Rental Assistance to homeless people with HIV/AIDS that are transitioning to permanent housing, out of Operation Homekey Motel Rooms	10	6	60%
----------	--------------------------	---	--	----	---	-----

Table 1A - Accomplishments – Program Year & Strategic Plan to Date

Assess how the jurisdiction's use of funds, particularly CDBG, addresses the priorities and specific objectives identified in the plan, giving special attention to the highest priority activities identified.

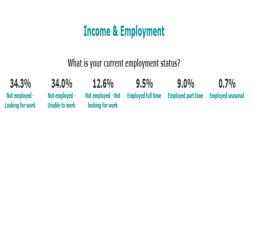
The City of Oakland 2022/23 AAP prioritized affordable housing, homelessness, economic development, community development-public services, neighborhood stabilization, public facility improvements and COVID Related services. CDBG, HOME, ESG, HOPWA, CDBG-CV, ESG-CV, and HOPWA-CV funds were supplemented with other fund sources to achieve these specific goals and objectives set in the 2022/23 AAP.

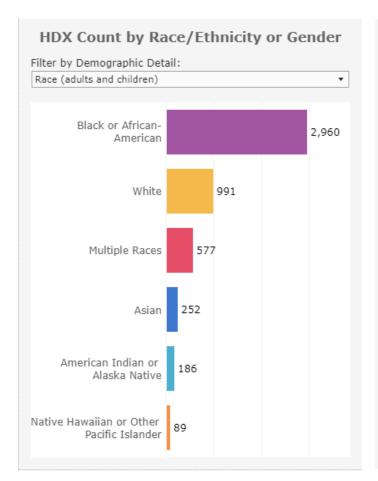
Affordable Housing, Homeless Solutions, and the City's response to the Coronavirus Disease (COVID) remained as high priority goals for FY 2022/23. An equitable housing strategy approach helped to address specific barriers faced by those most impacted by disparities and contributes to shifting the culture of the City to focus on accountability to underserved black and brown communities for City of Oakland outcomes.

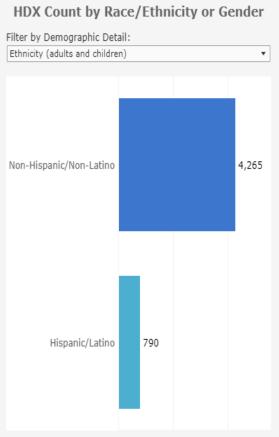
CDBG, HOME, HOPWA and ESG funding supported priorities established through a data-driven approach grounded in several data sources that reflect the reality and lived-experiences, focusing on key data points towards understanding and addressing current condition and disparities in housing.

The updated Oakland Point In Time (PIT) Count Sheltered & Unsheltered report for 2022, shows increases in shelter and unsheltered individuals in Oakland from 4,071 in 2019 and 5,055 in 2022, an increase of 24%. Per the PIT homeless count, 66% of the homeless population is unsheltered living in tents, vehicles, on the street, abandoned buildings. The 34% sheltered homeless are observed to be in shelters, transitional housing, and/or safe havens.









For more 2022 PIT Homeless Count information go to <u>Tableau Alameda County - HDX and Survey Data | Tableau Public</u> .

Per the 2022 PIT Count 59% of the homeless population is Black or African American. 16% of the homeless populations identifies as having Hispanic ethnicity.

Per the Oakland 2022 PIT Homeless Count, the primary events that led to homelessness are eviction/foreclosures/rent increase (27.2%), unable to stay with family or friends (26.3%), job loss (25.1%), money issues (12.2%), family/domestic violence (8.3%) and mental health needs (8.2%).

The 2019 increase in homeless placed city's per capita homeless rate higher than neighboring San Francisco and Berkeley and came at a time when several West Coast cities were struggling with a homeless crisis driven by rising rents, drug addiction, mental illness, and pushback from progressives. Per the 2019 Alameda County Everyone Home Homeless Count report, fifty-four percent (54%) of the 4,071 homeless population reported that they were homeless for a year or

more.

Thirty-five percent (35%) of Oakland homeless individuals could have prevented homelessness with rent assistance, 32% with benefits income, 19% with alcohol/drug counseling and 22% with mental health services.

Demographic data evidence that the COVID-19 health pandemic disproportionately impacts Oaklands' lower-income residents and in particularly the African American and Latinx communities. Cases of COVID-19 are especially concentrated in areas of East Oakland. Covid-19 disproportionately impacts black and brown communities of Oakland, and economically vulnerable neighborhoods. Approximately one-third of tenant respondents reported an inability to pay rent due to the COVID pandemic.

Oakland's lowest income households are experiencing the highest rent burden. Over 80% of extremely low-income (ELI) households pay more than 30% of their income towards rent, with 46% paying over 50% of their income towards rent. When disaggregated by race, rent burden varies significantly. Black households have the lowest median household income, and approximately 60% of Black renter households are rent burdened with about one-third severely rent burdened — the highest rate of any racial/ethnic group in Oakland.

For the 2022/23 program year, City of Oakland programs funded through CDBG, HOME, HOPWA, ESG, match and leveraging funds addressed all AAP priorities while giving special attention to Homeless Solutions, Affordable Housing, and COVID responses for the homeless, extremely low-to moderate-income residents and to persons living with HIV/AIDS (PLWHA).

CR-10 - Racial and Ethnic composition of families assisted 91.520(a)

Describe the families assisted (including the racial and ethnic status of families assisted)91.520(a)

For Section CR-10 Table 2 below, please note that the 3,320 of beneficiaries reported in the CDBG column of Table 2 below, under the "Other Multiple Race" category are not captured in HUD eCon Suite Integrated Disbursement & Information System (IDIS) version of the CAPER for Section CR-10. The total number of persons served under CDBG for FY 2022/23 is 6,229.

HOME demographics reported include only beneficiaries for HOME housing development projects completed and units occupied in FY 2022/23.

ESG and HOPWA demographics reflect homeless and people living with HIV/AID served as reported in the attached ESG SAGE report and HOPWA CAPER.

Table 2 – Table of assistance to racial and ethnic populations by source of funds

DAGE	6006	LIONAT	500	1100144
RACE	CDBG	HOME	ESG	HOPWA
White	847	2	280	63
Black or African American	1703	4	972	81
Asian	102	1	36	5
American Indian or Alaska Native	43	0	49	2
Native Hawaiian or Other Pacific Islander	13	2	13	1
American Indian or Alaska Native and White*	6	0		1
Asian and White *	9	0		2
Black or African American and White*	15	0		8
American Indian or Alaska Native and Black or African American*	11	0		1
Other multiple race combinations greater than one percent*	3,480	2	81	6
Unknown/Refused			18	0
Subtotal	6,229	11	1453	170
ETHNICITY				
Hispanic	548	2	147	31
Not Hispanic	2,361	9	1300	139
Unknown/Refused	3320	0	6	
Subtotal	6,229	11	1453	170

Narrative

CDBG and CDBG-CV funds supported public services, housing rehabilitation, housing stability services, fair housing, homeless services, economic development opportunities and more to approximately 6,229 Oakland residents with low- to moderate-incomes who identify as follows:

- White (13.60%)
- Black/African American (27.34%)
- Asian (1.64%)
- American Indian/Alaska Native (.69%)
- Native Hawaiian or Other Pacific Islander (.21%)
- Mixed Race (.66%)
- Other Multiple Race² (55.87%)
- Hispanic Ethnicity (9% of all races reported, identified also as having Hispanic ethnicity)

Under CDBG, race/ethnicity data is required only when the activity is specifically undertaken to directly benefit persons or households, such as job creations activities or housing rehabilitation. Race and ethnicity data is not required for activities under the CDBG (Low- and Moderate-Income (LMI) area benefit, slum/blight, or urgent need national objectives.

The City's Neighborhood Business Assistance (NBA) Program and Hunger Program report activities under the CDBG LMI area benefit, not requiring race data. Totals served (222 and 3,100 respectively) are in included in the "Other Multiple Race" count per HUD CDBG guidelines.

for a total CDBG and CDBG-CV direct beneficiary count of **6,229**.

Aurora Apartments is the only HOME-funded project that completed construction this year and is now 100% occupied. Approximately 80% of the tenants in Aurora Apartments identify as Black/African American or Asian, with the remaining 20% identifying as other races, mixed race, and/or of Hispanic ethnicity.

As for persons served in the area of homelessness services, the majority (68%) of the people served were Black. 14% of homeless service beneficiaries identified as White, and the balance as Other Mixed Race or American Indian/Alaska Native. Of the 101 served under ESG, 42% identified as White and 23% identified as Hispanic.

Of households served under HOPWA, 51% of program beneficiaries identified as Black, 42% as White, 2% as Asian, 1 % as American Indian/Alaska Native and there remaining mixed race. 33% of HOPWA beneficiaries serviced identified as having Hispanic ethnicity.

City of Oakland 31 2022/23 CAPER

² <u>Basically CDBG for Entitlements – Chapter 13 Performance Measurement - "Other Multiple Race Category"</u> is used for reporting individual responses that are not included in any of the race categories listed.

CR-15 – Resources and Investments 91.520(a)

Identify the resources made available.

Source of Funds	Source	Resources Made Available	Amount Expended During Program Year 1. Current Grant 2. Program Income 3. Grant funds from prior year
CDBG	Public –Federal Program Income Prior Year Resources	\$7,449,871 \$850,000 \$524,826	\$5,134,509.55 \$386,566.14
НОМЕ	Public - federal	\$3,384,815	\$862,821.07
HOPWA	Public –Federal	\$3,391,991	\$1,554,463.06
ESG	Public –Federal	\$651,499	\$457,478.92
ESG-CV	Public –Federal	\$0	\$1,370,786.43
CDBG-CV	Public –Federal	\$0	\$3,302,967.25
HOPWA-CV	Public –Federal	\$0	\$219,674.63
HOME-ARP	Public –Federal	11,325,941	\$0

Table 3 - Resources Made Available

Identify the geographic distribution and location of investments.

[February 2022 Redistricting Map]

Program	Target Area	Planned Percentage of Allocation	Actual Percentage of Allocation	Narrative Description
CDBG	Citywide	100%	100%	Housing Stability Homeless Prevention
CDBG	Citywide	100%	100%	Affordable Housing-Acquisition & Rehabilitation
CDBG	Citywide	100%	100%	Owner- Occupied Housing Rehabilitation
CDBG	Citywide	100%	100%	Economic Development Support of small business retention, attraction, and expansion program
CDBG	Citywide	100%	100%	Relocation & Anti- displacement
CDBG	Citywide	100%	100%	Fair Housing
HOME	Council District 3	100%	100%	Affordable Housing Development
HOME	Council District 1	100%	100%	Affordable Housing Development
HOPWA	Alameda County	100%	100%	Housing and supportive services for People Living With HIV/AIDS
HOPWA	Contra Costa County	100%	100%	Housing and supportive services for People Living With HIV/AIDS
ESG	Citywide	100%	100%	Homeless Shelter and Rapid Rehousing Services

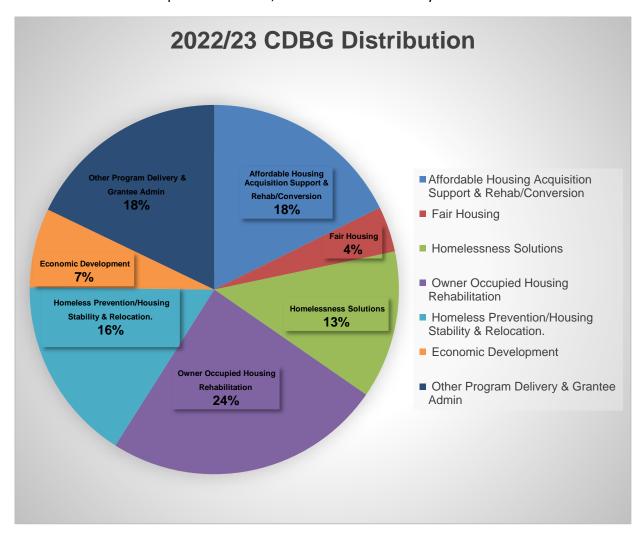
Table 4 – Identify the geographic distribution and location of investments

Narrative -

During FY 2022/23 CDBG, HOME, HOPWA, ESG, CDBG-CV, HOPWA-CV and ESG-CV supported FY 2022/23 AAP priorities as follows:

CDBG:

For FY 2022/23, the CDBG grant committed 18% in support of affordable housing acquisition and/or conversion; 29% to homeless services solutions, homelessness prevention and housing stability activities; 4% for fair housing assistance, 24% to owner occupied housing rehabilitation; 7% to Economic Development activities, and the balance for City staff costs.



A new initiative introduced in FY 2022/23 was the homelessness prevention pilot intended to provide services to residents most at risk of becoming homeless. In partnership with Bay Area Community Services (BACS), partner agencies and evaluation partner agencies (Stanford's Changing Cities Research Lab and the Housing Initiative at Penn), Oakland HCD's homelessness prevention pilot program is designed as a three-pronged approach: flexible financial payments, wrap

around services and legal support. Another initiative was to support the City's ongoing efforts during the COVID pandemic to stop tenant evictions through providing legal support and rental assistance. The remainder of the CDBG grant award supported housing programs (owner-occupied rehabilitation for preservation); homeless solutions (services and capital improvements of homeless facilities); economic development activities (supporting businesses in low-income areas with technical and financial assistance); public facility capital improvements and COVID related services supporting rental assistance, housing stability, outreach and education, and housing related legal services to the most vulnerable populations of Oakland.

ESG: Emergency Solutions Grant funds were utilized city-wide to address homelessness. According to the 2022 Point-In-Time Count (PIT), Oakland encompasses 52% of all homeless households in Alameda County. 3,337 of these individuals are identified as unsheltered. The PIT showed majority of homeless people living along the coastal areas of the City stretching from West Oakland and downtown Oakland through the Fruitvale neighborhood down throughout East Oakland. Service providers are situated in these neighborhoods to provide easy access for those in need of services, and services are targeted towards such areas of the city where homeless persons have been identified to take up residency. In addition to targeted outreach, our ESG providers aim to identify and serve all homeless persons residing in Oakland not only those in the most heavily occupied or visible areas. The City of Oakland works with providers to collaborate on service areas, increasing the reach of resources and decreasing duplication when not desired. ESG funds provide an array of services including shelter, rapid rehousing, and services for permanent supportive housing programs.

HOME: HOME funds are utilized with other Federal and local funds to provide affordable housing to LMI, extremely LMI and special needs populations. HOME funded projects include construction of new affordable housing, rehabilitation of affordable housing facilities and housing conversions throughout Oakland.

HOPWA: HOPWA funds were used to provide operating subsidies for permanent housing facilities and transition/short term housing facilities. The funding was also used to provide short term rent, mortgage, and utility (STRMU) assistance, supportive services and informational & referral services to people living with HIV/AIDS within both Alameda and Contra Costa Counties.

Leveraging

Explain how federal funds leveraged additional resources (private, state and local funds), including a description of how matching requirements were satisfied, as well as how any publicly owned land or property located within the jurisdiction that were used to address the needs identified in the plan.

CDBG: During FY 2022/23, \$7,449,871 in 2022 CDBG funds and \$524,826 in prior CDBG awards were leveraged with revolving program income funds generated in conjunction with City of Oakland single family housing rehabilitation programs. Up to \$850,000 in program income is head in a revolving fund to support continued preservation and rehabilitation of older Oakland owner-

City of Oakland 35 2022/23 CAPER

occupied homes, principally benefitting low- and moderate-income households, seniors, disabled residents of Oakland.

Other sources leveraging 2022/23 CDBG-funded activities include local General-Purpose Funds under the Homelessness Prevention Program and Economic Development programs, Oakland PATH Rehousing Initiative (OPRI) Oakland Housing Authority funds for homeless encampment services, and other grants awarded to City-Administered programs funded by CDBG.

CDBG-CV funds awarded the City supplemented over \$50M in U.S. Treasury and California State Housing & Community Development funds awarded to the City under the Emergency Rental Assistance Program (ERAP) to provide direct financial assistance (rent, rent arrears, utilities, and utilities arrears), housing stability and related legal services, and outreach. During FY 2022/23 approximate \$3.4M in CDBG-CV funds supplemented approximately \$9.6M in ERAP assistance to waitlisted ERAP applicants.

HOME: FY 2022/23 HOME funds are awarded in the amount of \$3,384,815. HOME fund expended in FY 2022/23 were matched by a combination of the following in support of development, rehabilitation, acquisition, and conversion for affordable housing:

- \$109,332,709 in non-Federal cash sources over five housing developments; and
- \$2,123,253 in Program Income.

HOPWA: During 2022/23, \$3,391,991 HOPWA funds awarded to the City were leveraged and supported by:

- Program income
- Ryan White HIV/AIDS funds
- ESG funds
- Respite Care funds;
- FEMA
- Project Sponsor Cash

ESG: A dollar for dollar match is required under the \$651,499 FY 2022/23 ESG award. ESG 100% match requirement is met and exceeded by allocations supporting the City of Oakland Permanent Access To Housing (PATH) activities including but not limited to:

- \$294,310 Local General-Purpose funds supporting rapid rehousing, shelter, outreach, and homeless encampment activities
- \$1,140,805 Community Development Block Grant funds supporting program delivery, shelter operations, and staff costs related to PATH activities.

ESG funding also leveraged \$4,209,692 in Housing Authority (OHA) funds awarded to the City to continue and expand the Oakland Path Rehousing Initiative (OPRI)/Sponsor-Based Housing

Assistance (SBHAP) to provide housing subsidies levels serving homeless individuals living in homeless encampments.

Public Land Use: Table H from the <u>2022 Oakland Housing Element Accomplishment Report</u> provides a list of local publicly owned land/property within Oakland and those used to address needs identified in the 2022/23 AAP, particularly homeless solutions. The last column of Table H indicates use of parcels listed for the period of January 1 through December 31, 2022.

Public Land Use From January 1 – December 31, 2022

Jurisdiction	Oakland			Note: "+" indi- cates an optional
Reporting Period	2022	(Jan. 1 - Dec. 31)	NOTE: This table is meant to contain an inventory of ALL surplus/excess lands the reporting jurisdiction owns	field Cells in grey contain auto-calculation formulas

ANNUAL ELEMENT PROGRESS REPORT

Housing Element Implementation

	Table H								
	Locally Owned Surplus Sites								
	Parcel Identifier			Designation	Size	Notes			
1	2	3	4	5	6	7			
APN	Street Address/ Intersection	Existing Use	Number of Units	Surplus Designation	Parcel Size (in acres)	Notes			
20-153-6	1449 Miller Ave	Other		Surplus Land	0.275	community cabins			
25-720-2-1	1443 Derby Ave	Other		Surplus Land	0.207	parking lot			
25-773-8-2	2777 Foothill Blvd	Other		Surplus Land	0.412	community gar- den			
25-772-8-3	2759 Foothill Blvd	Other		Surplus Land	0.106	community gar- den			
2-91-1	1310 Oak St	Public Facilities		Surplus Land	0.712	Fire Alarm Bldg.			
2-97-40	498 11th St	Other		Excess	0.252	LRPMP ³ (T6 site)			
32-2084-50	3614 Foothill Blvd	Vacant		Surplus Land	0.115	vacant lot			
32-2084-51	3600 Foothill Blvd	Vacant		Surplus Land	0.244	vacant lot			
32-2115-37- 1	3566 Foothill Blvd	Vacant		Surplus Land	0.15	vacant lot			
32-2115-38- 1	3550 Foothill Blvd	Vacant		Surplus Land	0.273	vacant lot			
3-49-1-12	Market St	Other		Excess	0.003	LRPMP (sliver)			
39-3291-20	6955 Foothill Blvd	Other		Surplus Land	1.22	Black Cultural Zone			

³ Long-Range Property Management Plan

	Parcel Identi	entifier Designation		Size	Notes	
1	2	3	4	5	6	7
APN	Street Address/ Intersection	Existing Use	Num- ber of Units	Surplus Designation	Parcel Size (in acres)	Notes
40-3317-32	7318 International Blvd	Commercial		Surplus Land	0.084	parking lot
40-3317-48- 13	73rd Ave	Commercial		Excess	0.041	parking lot
41-3901-10	66th Ave	Public Facilities		Surplus Land	2.17	Coliseum City - North (welcome lawn)
41-3901-4	796 66th Ave	Commercial		Surplus Land	4.53	Coliseum City - North (parking lot)
41-3901-8	7000 Coliseum Way	Public Facilities		Surplus Land	103.95	Coliseum; NOA is- suance complete
41-3901-9	7000 Coliseum Way	Public Facilities		Surplus Land	8.522	Oracle Arena; NOA issuance complete
41-3902-13- 5	Edgewater Dr	Public Facilities		Surplus Land	0.255	Coliseum City - misc. (Bay Trail); surplus designa- tion made in error
41-3902-13- 6	Edgewater Dr	Other		Surplus Land	0.039	Coliseum City - misc. (sliver); sur- plus designation made in error
41-4170-1-2	711 71st Ave	Other		Surplus Land	1.216	Coliseum City - misc. (safe RV parking)
41-2170-5-4	7001 Snell St	Vacant		Surplus Land	0.452	Coliseum City - misc. (vacant lot); surplus designa- tion made in error
41-4173-1-3	73rd Ave	Vacant		Surplus Land	0.315	Coliseum City - East (vacant lot)
41-4173-2-2	728 73rd Ave	Vacant		Surplus Land	0.349	Coliseum City - East (vacant lot)
41-4173-3-6	710 73rd Ave	Vacant		Surplus Land	0.523	Coliseum City - East (vacant lot)
42-4328-1- 16	633 Helgenberger Rd	Other		Surplus Land	12.37	Coliseum City - South (homeless interventions)
42-4328-1- 24	8000 S Coliseum Way	Vacant		Surplus Land	8.8	Coliseum City - South (Malibu Lot)
4-35-1-2	Magnolia St	Other		Excess	0.008	LRPMP (sliver)
4-35-2-7	14th St	Other		Excess	0.003	LRPMP (sliver)
4-35-3-2	1333 Adeline St	Other		Excess	0.008	LRPMP (sliver)
43A-4644-26	8280 MacArthur Blvd	Vacant		Surplus Land	0.154	vacant lot

Parcel Identifier		Designation	Size	Notes		
1	2	3	4	5	1	2
APN	Street Address/ Intersection	Existing Use	Num- ber of Units	Surplus Designation	Parcel Size (in acres)	Notes
43A-4644-28	8296 MacArthur Blvd	Vacant		Surplus Land	0.146	vacant lot
44-5014-5	9418 Ede's Ave	Vacant		Surplus Land	0.4	vacant lot
44-5014-6-3	606 Clara St	Vacant		Surplus Land	0.204	vacant lot
47-5576-7-3	10451 MacArthur Blvd	Vacant		Surplus Land	0.516	vacant lot
48-5617-10- 4	2660 98th Ave	Vacant		Surplus Land	0.335	vacant lot
48-5617-9-1	2656 98th Ave	Vacant		Surplus Land	0.138	vacant lot
48-6870-2	Barcelona St	Vacant		Surplus Land	4.714	Oak Knoll
48D-7277-32	Longcroft Dr	Vacant		Surplus Land	0.137	vacant lot
48F-7361-11	6226 Moraga Ave	Vacant		Surplus Land	0.548	vacant lot
48F-7361-12	6226 Moraga Ave	Other		Surplus Land	0.359	historic fire house
5-383-2-2	Myrtle St	Other		Excess	0.005	LRPMP (sliver)
5-387-14	1606 Chestnut St	Vacant		Excess	0.035	vacant lot
5-387-15	1608 Chestnut St	Vacant		Excess	0.035	vacant lot
74-1339-16	1220 Harbor Bay Pkwy	Other		Surplus Land	5.45	Raiders HQ & Training Facility; NOA issuance complete
74-1361-8	1150 Harbor Bay Pkwy, Alameda	Other		Surplus Land	11.395	Raiders HQ & Training Facility; NOA issuance complete
8-620-9-3	524 16th St	Public Facilities		Surplus Land	0.154	parking lot
8-642-18	1800 San Pablo Ave	Public Facilities		Surplus Land	1.018	parking lot
8-648-16-3	2100 Telegraph Ave	Public Facilities		Excess	1.662	LRPMP (Telegraph Plaza Garage)
8-716-58	1911 Telegraph Ave	Other		Surplus Land	1.036	Downtown Oak- land Assn

Fiscal Year Summary – HOME Match	
1. Excess match from prior Federal fiscal year	\$126,922,470
2. Match contributed during current Federal fiscal year	\$109,322,709
3. Total match available for current Federal fiscal year (Line 1 plus Line 2)	\$236,245,179
4. Match liability for current Federal fiscal year	\$1,050,000
5. Excess match carried over to next Federal fiscal year (Line 3 minus Line 4)	\$235,195,179

Table 5 – Fiscal Year Summary - HOME Match Report

	Match Contribution for the Federal Fiscal Year								
Project No. or Other ID	Date of Contribu- tion	Cash (non- Federal sources)	Foregone Taxes, Fees, Charges	Appraised Land/Real Property	Required Infra- structure	Site Preparation, Construction Materials, Donated labor	Bond Fi- nanc- ing	Total Match	
Inn at Coli- seum	1/18/2023	\$10,020,000						\$10,020,000	
Ancora	8/8/2023	\$29,157,036						\$29,157,036	
West Grand & Brush	8/1/2022	27,981,777						\$27,981,777	
7th & Campbell	8/1/2022	\$25,883,896						\$25,883,896	
Piedmont Place	8/1/2022	\$16,280,000						\$16,280,000	

		M	latch Contribut	ion for the Fe	deral Fiscal Ye	ear		
Project No. or Other ID	Date of Contribu- tion	Cash (non-Fed- eral sources)	Foregone Taxes, Fees, Charges	Appraised Land/Real Property	Required Infrastruc- ture	Site Preparation, Construction Materials, Donated	Bond Fi- nancing	Total Match
Inn at Coli- seum	1/18/2023	\$10,020,000						\$10,020,000

Ancora	8/8/2023	\$29,157,036			\$29,157,036
West Grand & Brush	8/1/2022	27,981,777			\$27,981,777
7th & Camp- bell	8/1/2022	\$25,883,896			\$25,883,896
Pied- mont Place	8/1/2022	\$16,280,000			\$16,280,000

Table 6 – Match Contribution for the Federal Fiscal Year

HOME MBE/WBE report

TIONIE WIBE, WI	DE report						
Program Incom	e						
Balance on hand at begin- ning of report- ing period	Amount re- ceived during reporting pe- riod	Total amount expended during pended for at e			ance on hand nd of report- ng period		
\$2,125,253.24	\$1,907,817.67		\$2,125,253.2	24	\$0	,	\$1,907,817.67
	-	d Women Business empleted during the	-		the numb	er an	d dollar value
	Total	Minority Business	Enterprises				
95th and In- ternational		Alaskan Native or American Indian	Asian or Pacific Islander	Black Non- His- panic	Hispar	nic	White Non- Hispanic
Contracts: Number	3		1		2		
Dollar Amount	\$2,655,246		\$350,566		\$2,304,	680	
Sub-Con- tracts: Num- ber							
Dollar Amount							
	Total	Women Business Enterprises	Male				
Contracts: Number	1	1					
Dollar Amount	\$870,379	\$870,379					

				1	
	Alaskan Native or	Asian or Pa-	Black	Hispanic	White Non-
	American	cific Islander	Non-		Hispanic
	Indian		His-		
			panic		
7		4		3	
\$3,145,591		\$1,758,628		\$1,387,628	
0					
0					
Total	Women Business	Male			
	Enterprises				
1	1				
\$1,191,241	\$1,191,241				
0					
0					
	7 \$3,145,591 0 Total 1 \$1,191,241 0	Alaskan Native or American Indian 7 \$3,145,591 0 Total Women Business Enterprises 1 1 \$1,191,241 \$1,191,241	Alaskan Native or American Indian 7	Alaskan Native or American Indian American Indian Alaskan Native or American cific Islander American Indian Alaskan Native or American cific Islander Authority Standard Standard Authority Standard Asian or Paction of Non-Hispanic Asian or Paction of Non-Hispanic Authority Standard Non-Hispanic Authority Standard Non-Hispanic Authority Standard Non-Hispanic Male Standard Non-Hispanic Authority Standard Non-Hispanic Non-Hispanic	Alaskan Native or Asian or Pa-

Table 7 - Program Income

CR-20 - Affordable Housing 91.520(b)

Evaluation of the jurisdiction's progress in providing affordable housing, including the number and types of families served, the number of extremely low-income, low-income, moderate-income, and middle-income persons served.

Number of households to be supported	One-Year Goal	Actual
Homeless	513	438
Non-Homeless	1,106	1,633
Special-Needs	83	128
Total	1,702	2,199

Table 8 – Number of Households Supported by Target Population

Number of households supported through:	One-Year Goal	Actual
Rental Assistance	1,112	2,045
The Production of New Units	271	55
Acquisition of Existing Units	20	79
Rehab of Existing Units	36	20
Total	1,439	2,199

Table 9 – Number of Households Supported by Type of Housing

1. Discuss the difference between goals and outcomes and problems encountered in meeting these goals.

Goals & Outcomes:

In comparison to goals set in in Section AP-55 of the 2022/23 Annual Action Plan (AAP), also reflected in Table 9 above, the overall affordable housing outcomes exceeded 2022/23 AAP goals by 53%.

Contributing to this success is the level of rent assistance provided at almost twice the planned level of households to be served (2,045/1,112 households) made possible through additional funds applied for and awarded under the U.S. Treasury and State Emergency Rental Assistance Programs. 1,223 households received emergency rental assistance in fy 2022/23 under this program in addition to the 335 households under CDBG-CV, 128 households under HOPWA and HOPWA-CV and 359 households provided Rapid Rehousing under PATH programs.

In addition, the City of Oakland completed development of 55 newly constructed units of affordable housing at 95th and International (Cherry Hill Apartments); acquired and converted two hotels for 79 units of permanent supportive housing (PSH) at Piedmont Place (45 units) and Kingdom Builders (34 units). Another 20 existing units were acquired and/or rehabilitation at 1534-29th Avenue (14 units) and Peace Gardens (6 units). For new construction (including hotel/motel acquisition and conversion) affordable housing completed 49% of the FY 2022/23 Annual Action Plan (AAP) new construction goals for affordable housing.

Underway

New construction and conversion of 259 affordable housing units started in FY 2022/23 for the

development of three new construction projects and one conversion project: Ancora, 7th and Campbell, West Grand & Brush and Piedmont Place. The Piedmont Place project was started and completed in FY 22/23.

Through a competitive New Construction Notice of Funding Availability (NOFA) process, the City also committed funding for another 251 new affordable housing construction units for three affordable housing developments (Mark Twain Homes, Lake Merritt Bart Senior Apartments, East 12th Street), and new funding commitments for six pipeline projects (3050 International, West Grand & Brush, Friendship Senior Housing, Longfellow Corner, 2700 International, Agnes Memorial Senior Apartments) FOR 392 affordable housing units, providing the critical funding commitments that will build up the pipeline of affordable housing over the next several years. Please note only projects receiving finance commitments in FY 22/23 the first time are reported here.

Funds awarded under the 2021 HOME American Rescue Plan (ARP) funds are fully committed to (1) 500 Lake Park, a 53-unit mixed-use affordable housing development (new construction) committed under the City's 2022 NOFA and (2) Coliseum Way (Inn at the Coliseum), a 36-unit motel conversion Homekey project; and (3) Set-aside for Round 3 Homekey project for the hotel conversion of 47 units for PSH.

Problems Encountered

Over the last eight years, Oakland produced sufficient housing units to meet its share of the overall state-mandated housing production goals; however, Oakland's housing production skewed significantly toward market-rate development and fell short of producing sufficient affordable housing. In the current 2023-2031 Regional Housing Needs Allocation cycle, (RHNA) Oakland is required by the Association of Bay Area Governments (ABAG) to create 26,251 housing units by 2031, of which more than 10,261 should be affordable to households at or below 80% of the Area Median Income (AMI).

Oakland's annual target for producing new affordable housing units has increased to 1,283 units annually in the current RHNA cycle, up from 595 units per year in the 2015-2022 period. By 2031, 3,750 of Oakland's newly developed units must be affordable to low-income households making between 50 and 80 percent of AMI and 6,511 units must be affordable to very low-income households earning between 0 and 50 percent of AMI.

Affordable housing goals set in the Five- Year Consolidated Plan (Con Plan) and the City's 2022/23 Annual Action Plan are driven by affordable housing goals set in the RHNA and 17k/17k plan. The City continues to work towards the production of 3,750 units by 2031. In addition, HCD's own adopted 2021-2023 Strategic Action Plan quantified the resources that would be needed to address Oakland's affordable housing needs over the two-year period and identified a funding gap of over \$300 million between projected funding resources (including HOME funding) and the funding necessary to truly meet Oakland's affordable housing needs. In recognition of this immense gap between resources and need, the City Council placed a Bond Measure U that includes \$350 million for affordable housing production and preservation on the ballot in Fall 2022 and it was approved by Oakland voters. Consequently, HCD has awarded a portion of the Measure U to new construction projects in the 2023 New Construction NOFA.

In addition to limited resources, the City's ability to focus efforts on providing affordable housing too low and extremely low- income Oaklanders faces challenges in working portfolio projects through entitlement and environmental reviews with staff vacancies in partner departments, and incompatibilities with State tax credits and State HCD funding programs.

Despite these challenges, much of the FY 2022/23 success in the protection, preservation and production of affordable housing can be attributed to the increased levels of City department collaborations; local and State collaborations; innovative strategic initiatives to house and keep Oakland residents housed.

2. Discuss how these outcomes will impact future annual action plans.

General:

Overall, FY 2022/23 Affordable Housing outcomes supports goals for increased affordable housing through the 3Ps of Production, Preservation and Protection strategies as reflected in the 2023-2027 HCD Strategic Action Plan update, supported by the Regional Housing Needs Allocation (RHNA), and Housing Element Report. Future annual action plans will seek to maximize investment of resources to further equity-centered approaches to increase affordable housing for the homeless, extremely low-income, low-income.

Production of permanent housing will prioritize homeless exits through development of permanent housing for Oakland residents with 0-30% Area Median Income (AMI) and low-income residents with 30-80% AMI.

Preservation efforts will prioritize anti-displacement through preservation of existing housing portfolio, acquisition/conversion, low-moderate-income owner occupied rehabilitation and support to the First Time Homebuyers Program.

Under Protection strategies, the City of Oakland provides protection support along a risk spectrum to prevent the flow of more residents into homelessness and keep Oaklanders securely housed. Once residents enter homelessness, a different set of interventions is required for rapid stabilization and re-housing. Though a base level of services exists, the city and its partners must bolster its approaches in the coming years to effectively reduce and eventually eliminate homelessness. Per the Alameda County Home Together 2026 Plan, "if new homelessness increases... the gap between what the system is able to offer and what is needed to serve all homeless households will be greater, and more costly to fill." Thus, strategic investments and activities to prevent homelessness are crucial for the City of Oakland to pursue through housing stabilization, eviction protections, homeless prevention, and diversion.

By Programs:

For the HOME Program, the City is dedicated to pursuing additional sources of operating and capital development subsidies to significantly bolster Oakland's production and preservation of restricted affordable housing units.

Under HOPWA, an increased need has been demonstrated for services such as STRMU. In Alameda County portion of the Oakland Eligible Metropolitan Statical Area (EMSA) the higher costs of rent are causing an impact to residents putting them at a higher risk of homelessness due to difficulty in catching up on rent. Also, funding development of new units has caused delays in expenditures due to lengthy development process. The HOPWA RFP released in the fall (2022) did not include funds for development during the immediate future but may be included in future funding availability. STRMU will continue to be an eligible activity and Tenant Based Rental Assistance will be added to the eligible activities. Operating subsidies will continue as an eligible activity to retain the units that currently exist.

ESG, CDBG, matching and other fund resources will continue to support rapid rehousing, shelter, outreach, and other support services to the homeless.

CDBG will continue to support acquisition and rehabilitation of low- to moderate-income housing, homeless solutions, economic development activities, public facilities, and the City's Homeless Prevention Pilot.

City of Oakland 47 2022/23 CAPER

2. Include the number of extremely low-income, low-income, and moderate-income persons served by each activity where information on income by family size is required to determine the eligibility of the activity.

Number of Households Served	HOME Actual	CDBG Actual
Extremely Low-income	14	335
Low-income	41	108
Moderate-income	0	44
Total	55	487

Table 13 - Number of Households Served

Narrative Information:

CDBG and CDBG-CV funds supported Oakland's Emergency Rental Assistance Program, Relocation Program, and Residential Lending Rehabilitation programs providing **477** households with housing stability services, relocation assistance, rent assistance and owner-occupied housing rehabilitation services to keep Oakland residents housed. CDBG also supported acquisition of property for conversion to affordable housing. This project is not reported in the 22/23 CAPER. Performance to be carried out during the FY 2023/24.

Under HOME Program, new construction of **55** units were completed at the 95th and International Blvd site. New construction of another 214 units of affordable housing were underway by the end of the program year, with the new construction of Ancora, 7th and Campbell and West Grand and Brush. Six units of affordable housing were rehabilitated (Peace Gardens) and 14 units were acquired through the Acquisition and Conversion to Affordable Housing Program (ACAH) for the 1534 29th Avenue project. In addition, 599 new units of affordable housing were financed (4 sites) and 392 units financed for 6 additional pipeline projects.

CR-25 - Homeless and Other Special Needs 91.220(d, e); 91.320(d, e); 91.520(c) – Evaluate the jurisdiction's progress in meeting its specific objectives for reducing and ending homelessness through:

1. Reaching out to homeless persons (especially unsheltered persons) and assessing their individual needs.

Homeless service providers are situated throughout Oakland with a focus on neighborhoods along the coastal areas of Oakland, stretching from West Oakland, Downtown Oakland, and through the Fruitvale district and East Oakland. The City of Oakland works with providers to collaborate on service areas, increasing the reach of resources and ensuring programs such as shelter, rapid rehousing and support services, and permanent supportive housing activities are located near high need areas.

The City of Oakland operates various programs that include outreach components targeted to homeless and unsheltered and those at risk of homelessness:

The Homeless Mobile Outreach Program (HMOP) deploys experienced outreach workers to the streets of Oakland to assess the conditions of people living on the street and the needs of homeless residents. Outreach workers are connected to resources throughout the City which they can connect residents to upon contact. Resource connections include, but are not limited to, connections to housing, health services including behavioral health, and other human services. Through such outreach efforts approximately 16,423 units of harm reduction supplies including food, water, blankets, fire extinguishers, PPE, flashlights, socks, etc. were distributed, that allowed the provision of street-based services to hundreds of unduplicated, unsheltered persons living in homeless encampments, in their vehicles or on the streets. Outreach efforts served an average of 432 unhoused residents

monthly (5,134 overall). The City's Homeless Mobile Outreach Program (HMOP) prioritizes unsheltered individuals living on the street. HMOP is a street-based intervention designed to assess individuals living in places not meant for habitation to direct them to housing options and Health and Human Services.

Through **Oakland PATH Rapid Rehousing Initiative (OPRI)** and OHA Sponsor Based Housing Assistance Program (SBHAP), OPRI provider-agencies Abode Services, Cornerstone Community Development Corporation (Building Futures for Women with Children, First Place For Youth and Roots Community Services each employ homeless outreach specific for each agencies target population. FY 2022/23 OPRI outreach efforts resulted in 236 formerly homeless Oakland residents (youth, families, and encampment dwellers) receiving housing subsidies and support services.

Oakland **Permanent Access To Housing (PATH)** provides supportive services to extremely low-income sheltered and unsheltered Oakland residents with strategies to shelter and rehouse households while improving health and safety. In FY 2022/23, PATH outreach resulted in 57,777 bed nights of overnight shelter and rapid rehousing for 123 homeless residents.

Due to unforeseen delays, the City of Oakland Homelessness Prevention Pilot (HPP) launched in July 2023, to provide care coordination and emergency financial assistance to Oakland residents through the Keep People Housed program operated by Bay Area Community Services (BACS). Keep People Housed prioritizes Oakland residents who have household incomes at or below 30% - 50% Area Median Income (AMI) and are experiencing housing crisis. Ongoing outreach is provided through street outreach, County mental health services, and County Re-entry Teams. Assessment by BACS' HPP partner-agencies and data-agency partners are performed regularly for the HPP target population, priority needs of clients served, race and ethnicity, and areas served by zip code in comparison to data-driven HPP population targets.

2. Addressing the emergency shelter and transitional housing needs of homeless persons

To address emergency shelter needs of homeless persons, the City of committed \$651,499 ESG funds, match, and leverage funds from the City of Oakland General Purpose Funds, CDBG, HOPWA and Oakland Housing Authority funds under the OPRI Program.

Transitional housing needs were supported by \$5.5M in Supportive Housing Program funds awarded under the Continuum of Care Program and \$3.1M in match and leveraging funds.

ESG/PATH activities supported 1,513 homeless individuals (1434 households) with

•	Overnight shelter	(614)
•	Shelter bednights	(57,777)
•	Rapid re-housing	(123)
•	Outreach	(1,061)
•	HIV/AIDS shelter/services	(39)
•	Behavioral Health Services	(24)
•	Respite Care	(56)
•	Other Support services	(44)

147 participants moved to permanent destinations and 221 to temporary destinations.

784 people received Transitional Housing (TH) and services. Of the 784 TH, **457** (58%) exited to PH.

Oakland HCD's Housing Development Services (HDS) team has increasingly been involved in the provision of housing resources for homeless individuals and families, both through participation in State Homekey projects, and in provision and encouragement of Permanent Supportive Housing (PSH) units in its development pipeline.

The **Piedmont Place** site was acquired to cover the **45-unit** hotel into housing for the homeless. This project was fully leased in early 2023. **Inn at Temescal, a 22-unit** hotel conversion

provides permanent supportive housing to homeless veterans, supported by \$3.5M operating subsidy with Homekey funds. **BACS Scattered Sites** provides **89** units of homeless housings with wrap around services. **Clifton Hall**, a 61 units dormitory provides **20** homeless family shelter units and **40** units of permanent support housing.

- 3. Helping low-income individuals and families avoid becoming homeless, especially extremely low-income individuals and families and those who are: likely to become homeless after being discharged from publicly funded institutions and systems of care (such as health care facilities, mental health facilities, foster care and other youth facilities, and corrections programs and institutions); and, receiving assistance from public or private agencies that address housing, health, social services, employment, education, or youth needs
 - A goal of the <u>Oakland PATH Strategy Framework</u> sets to reduce the rate of new people becoming homeless through targeted preventions programs for those most at risk of homelessness; strengthening housing problems; focusing on culturally specific prevention; and increase access to employment program designed to stabilize income and keep people housed. PATH seeks to collaborate with systems where African Americans who are disproportionately impacted to prevent homelessness (e.g., when people leave criminal justice or foster care systems),
 - Through the OPRI program, participants which, include youth exiting the foster care system, adults with behavioral health needs, individuals from encampments, adults in reentry, and seniors receive housing subsidies through our partnership with the Oakland Housing Authority. The service component of the program provided 21 homeless youth with these subsidies. A total of 123 households and 236 individuals were assisted through OPRI.
 - Through eviction protections and emergency financial assistance, Centro Legal De La Raza strives to stop displacement and stabilize communities through eviction defense, drop-in legal clinics, administrative hearings before rent boards and other housing related legal services to low-income households. During FY 2022/23, 284 households at risk of eviction remained housed during an unprecedented pandemic and its ongoing ripple effects.
 - With very limited funding, the City launched a Homelessness Prevention Pilot in late June of 2023 to provide flexible financial assistance, wrap-around services, legal support and financial stability services, outreach, and referral to Oakland residents to advance racial equity by removing barriers to long-term housing for Black, veterans, formerly incarcerated, and other Oakland residents most likely to experience homelessness. Service outcomes to be reported in the 2023/24 CAPER will include data on services provided, impact and outcome of the Homelessness Prevention Pilot program.
 - Efforts to provided Deeply Affordable Housing are to provide stable, restricted affordable housing for extremely low- and low-income individuals and households, reducing pressures related to housing affordability that add to the City's homeless crisis.
- 4. Helping homeless persons (especially chronically homeless individuals and families, families with children, veterans and their families, and unaccompanied youth) make the transition to permanent housing and independent living, including shortening the period of time that individuals and families experience homelessness, facilitating access for homeless individuals and families to affordable housing units, and preventing individuals and families who were recently homeless from becoming homeless again.

Helping Homeless Make Transition to Permanent Housing & Independent Living:

The Oakland PATH Framework for ending homelessness outlines specific strategies to reduce homelessness in Oakland. Three of the six strategies include:

- More people return to housing as quickly as possible.
- People who have been homeless have the incomes and supports they need to avoid returning to homelessness.
- Expand the supply of deeply affordable and supportive housing for Oakland's most

vulnerable residents.

All strategies proposed in the framework are grounded in the following commitments:

- Addressing equity by eliminating racial disparities in the rates at which people experience homelessness, and rates they exit to stable housing.
- Aligning Oakland resources and policies with partners in the private sector and in county, state, and federal governments
- Learning from and using best practices based on evidence about what works.

Services provided under Oakland's PATH programs (supported by ESG, CDBG, OPRI) serve homeless populations to provide outreach, shelter, rapid re-housing, shelter, outreach, rapid rehousing, homeless encampment services linked to services that will prepare and link homeless participants to transitional and permanent supportive housing. Through ESG/PATH, 84 of the 1434 served obtained permanent housing and 221 achieved temporary destinations. Through East Oakland Community Project/Crossroads Shelter and Transitional Housing 62 of the 357 to receive temporary housing services transitioned into permanent housing. And under OPRI, housing subsidies, rapid re-housing, and other services to obtain housing for 21 youth, 123 families, and 92 homeless encampment residents.

Preventing Previously Homeless From Becoming Homeless Again:

Through the City of Oakland **Supportive Housing Program**, the following services are provided towards transitioning individuals and families to permanent housing and independent living:

- Matilda Cleveland Families in Transition Transitional Housing/Rapid Re-Housing
 (MCFIT-TH/RRHP) provides housing for literally homeless families attempting to stabilize their lives to obtain permanent housing. Participants stay for 9 12 months on average while they are working on gaining independent living skills, increasing income and employment, and more. During this time, housing experts work hard with the goal to secure stable, adequate permanent housing for each participant when ready to leave program. In FY 22/23, 26 MCFIT-TH/RRHP participants exited to permanent destinations.
- Housing Fast Support Network (HFSN) provides interim housing and supportive services
 to single adults (18+) that are homeless in Oakland with the goal of placing 80% of participant households into permanent housing. Participants stay for 6 months on average
 while they are working on gaining independent living skills, rehabilitation, and other support such as nutritious meals, increasing income and employment, and more. In FY 22/23,
 66 (74%) HFSN program participants exited to permanent housing.
- North County Homeless Youth Rapid Rehousing Collaborative (NCHYRRC) assist single
 and parenting literally homeless transition-age youth (18-24) with support services,
 rapid re-housing, and housing navigator services to place youth households into permanent housing. In FY 2022/23, 56 homeless youth moved into permanent housing and
 increased incomes.
- Oakland Homeless Youth Collaborative (OHYC) assists young adults with interim housing and support services and assistance to obtain earned income to sustain their permanent housing. Program participants transitioned into permanent housing for OHYC are including in the 56 reported above for NCHYRRC.
- **North County Family Rapid Rehousing Collaborative (NCFRRC)** assists literally homeless families with children with rapid re-housing, support services and housing navigation

services. In FY 22/23, **248** (7 without children and 241 with children) transitioned into permanent housing.

- Oakland Homeless Youth Collaborative (OHYC) assists young adults with interim housing and support services and assistance to obtain earned income to sustain their permanent housing. Program participants transitioned into permanent housing for OHYC are including in the 56 reported above for NCHYRRC.
- The Holland Supportive Housing Program provides interim housing and supportive services to adults (18+) that are homeless in Oakland. Participants stay for 6 months on average while they are working on gaining independent living skills, rehabilitation, and other support such as nutritious meals, increasing income and employment, and more. During this time, housing experts work hard with the goal to secure stable, adequate permanent housing for each participant when ready to leave program. In FY 22/23, 84 single adults exited the Holland. Of the 84 that exited, 61 (69%) exited to permanent housing.

Facilitating Access to Affordable Housing Units

Oakland HCD continues to support the development of deeply affordable/affordable housing units for homeless and formerly homeless Oakland residents. PSH units are a City priority, and provide intensive services designed specifically to keep formerly homeless residents of affordable housing successfully housed on a permanent basis.

Homekey funding has made possible the following projects, facilitating access to affordable housing units:

- Clifton Hall, acquired during the COVID-19 pandemic houses provides 40 units permanent supporting housing for seniors and 20 units to shelter the homeless. Services to link homeless residents are made available to homeless tenants.
- In at Temescal Affordable Housing for Homeless project was acquired and converted from a hotel to affordable housing for homeless veterans in 2022 and continues to provide affordable housing and services to this target population.
- BACS Scattered Sites during FY 2022/23 is in the project lease-up phase. This program
 provides 15 single family homes to support 89 permanent housing units with wrap
 around services.
- Piedmont Place fully leased up in early 2023, offers 44 units of housing and wraparound services for people experiencing chronic homelessness.

Non-Homekey Projects

- **95**th & International Boulevard construction completed in June 2023, sets aside **14** units (out of 55) for homeless households.
- Other projects are underway. See the "Affordable Housing Accomplishment Table in the Appendix for more detail.
- Various OHA Programs provide affordable housing to homeless veterans (VASH) and formerly homeless.

CR-30 - Public Housing 91.220(h); 91.320(j)

1. Actions taken to address the needs of public housing

Public Housing

The public housing program maintained a high occupancy rate of over 97% throughout the program year, excluding some sites that were undergoing extensive rehabilitation, where residents were temporarily housed in other locations.

OHA completed the substantial rehabilitation of Oak Grove North and Oak Grove South a 151-unit senior housing development comprised of two buildings. There are 76 units in Oak Grove North including a manager's unit. There are 75 units in Oak Grove South including a manager's unit. The project has been converted to a tax credit partnership with 149 project-based vouchers through the HUD approved disposition described above. Interior rehabilitation at Oak Grove North and South is complete and all residents moved back into newly rehabbed units by the end of FY 2022, and successfully converted all construction financing to permanent in March 2023.

Harrison Towers has also been approved for disposition and during FY 2023 continued predevelopment activities. In FY 2023, implementation of the approved Relocation Plan began; during the FY seven residents were relocated from the property and an additional eight resident applications were pending approval. The team continued working with the structural engineer, architect, and general contractor to conduct a deeper analysis of the seismic upgrade program to minimize impacts to residential units and achieve higher cost efficiency while maintaining the same building safety objectives. Additionally, the process to select a highly qualified joint venture partner capable of securing a tax-exempt bond and 4% Low Income Housing Tax Credit allocation in this new and highly competitive field was initiated.

OHA planned on evaluating the feasibility of converting some mixed-finance properties with public housing units to Rental Assistance Demonstration (RAD) Project Based vouchers in FY 2023, but priorities shifted during the year. RAD conversions for Lion Creek Crossings Phase I, II, III and IV are not moving forward at this time, as OHA and the project owners are instead focusing on buying out the investor limited partners. Completion of the limited partner buyouts for these developments is expected during FY 2024.

Development of New Affordable Housing Units

During FY 2023, OHA supported the development of affordable housing stock by non-profit developers in Oakland. In May 2022, construction was completed at Foon Lok West (Brooklyn Basin Project 3) and leasing was initiated for 130 family units, by early FY 2023 all new units were leased up. During the FY, 61% of construction was completed for Foon Lok East (Brooklyn Basin Project 4). OHA provided predevelopment funding to 500 Lake Park, a 53-unit mixed-use affordable housing development, and 285 12th Street, a planned 65-unit project. OHA approved a Term Sheet for contributions of predevelopment funding, construction, and permanent financing, and Section 8 Project-Based Vouchers for Mandela Station Affordable, a 240-unit affordable housing development which is part of a transit-oriented development master plan at the West Oakland BART station.

Housing Choice Vouchers

The majority of OHA's housing assistance was delivered in the form of a tenant-based voucher. OHA has the capacity to serve 13,107 families through the HCV program, with about 11,262 of those families served using a traditional tenant-based or project-based subsidy. As required by the notice, OHA drafted a Memorandum Of Understanding (MOU) with the designated lead contact for the Continuum of Care (CoC). The notice also required OHA to receive referrals from CE and not issue EHVs from a typical waitlist. As such, the MOU outlined the process each entity will undertake to issue and accept

City of Oakland 53 2022/23 CAPER

referrals of eligible households from CE, and it designated roles and responsibilities for administering the vouchers.

Project Based Vouchers

In FY 2023, OHA added an additional 159 Project-Based vouchers (PBVs) through continued lease up of previously conditionally awarded units at properties under construction.

Other Innovative Moving To Work (MTW) Methods of Delivering Housing & Supportive Services

As an MTW demonstration participant, OHA uses the flexibility of the program, which waives certain provisions of the Housing Act of 1937 and HUD's subsequent regulations, as an opportunity to design its services to address specific and local market conditions and the needs of our residents. OHA rebranded the program as "Making Transitions Work" to better describe the opportunities created for residents of all ages and stages in life, achieving goals of employment, education, housing stability and self-sufficiency while promoting and supporting strong communities and neighborhoods.

Building Bridges Initiative used partnerships with City of Oakland, Alameda County, and community-based organizations to provide housing assistance to underserved populations, serving 188 families per month during FY 2022/23.

BB CalWorks Program served an average of 9 Alameda County Social Services client-families per month towards self-sufficiency.

BB THP+ served and average of 11 families per month with short-term services designed to extend the runway of assistance towards economic stability for persons exiting the foster care system.

BB-Key To Home (BB-KTH) served an average of 20 families per month for property-based housing assistance.

Most Oakland Housing Authority's (OHA) housing assistance was delivered in the form of tenant-based vouchers. OHA **Housing Choice Voucher (HCV) program** served approximately 11,262 families. **Project-Based Vouchers** were added in FY 2022/23 through continued lease-up of previously conditionally awarded units at properties under construction.

OHA leased over the allocation of 515 **Emergency Housing Vouchers (EHVs)** to assist individuals and families experiencing or at high risk of homelessness. An interdepartmental team managed the deployment of these vouchers and OHA applied for, and was awarded, 81 Stability Vouchers (SV) designed to reach the same population. As required, OHA created a Memorandum of Understanding to replicate the innovations developed during the EHV project and plans to use the SVs to maintain stable housing for the over-leased EHV families, allowing quick and resourceful utilization of the SVs.

2. Actions taken to encourage public housing residents to become more involved in management and participate in homeownership

Civic Engagement & Leadership

The Oakland Housing Authority (OHA) is committed to providing opportunities, venues and programs that allow motivated residents to develop their leadership skills and potential. Whether through volunteering at OHA and community events, serving in a leadership capacity in a local community group or board or by participating in a workshop series, the Family and Community Partnerships Department (FCP) works to provide residents with opportunities to participate, network and avail themselves of ideas and best practices for civic engagement and community involvement.

The OHA <u>Resident Advisory Board</u> (RAB) was created as a resident organization that represents the interests of residents at large and participates in the annual planning process. The first RAB was recruited, nominated, and trained during the 1999-2000 fiscal

City of Oakland 54 2022/23 CAPER

year and since that time the RAB has met regularly and continues to provide valuable input to OHA's Annual Plan and HUD reports, as well as other issues that have impacted the agency over the years. The RAB is actively engaged in several projects, including its annual Halloween gift bag and senior emergency kit distribution for our public housing and Asset Managed properties.

To promote resident empowerment and self-sufficiency, The Family Self-Sufficiency (FSS) Action Plan was approved halfway through the FY, which allowed FCP to begin enrolling families into the newly redesigned program aimed at incentivizing enrollment for families of all income ranges. Enrollment began in April 2023 and has resulted in 41 families across varied income levels joining the FSS program to date.

OHA was awarded the Job Plus Grant to increase job opportunities for public housing residents at Lockwood Gardens, a large public housing site located in East Oakland. OHA continued to partner with the Oakland Private Industry Council (PIC) and Alameda County for the grant application and increased our partnerships with new and diverse employers located in East Oakland. This grant opportunity will allow OHA to scale and host large job fairs in our East District office, offer on-site support, employment labs, and computer access and literacy to underserved East District residents.

Leadership Development Activities

Education Ambassador Program

This program provides opportunities for residents to serve as leaders and parent examples within the local school system. The participating parents serve at seven partner schools, select throughout the Oakland Unified School district, and promote OHA's attendance improvement and parent engagement efforts. The Education Ambassadors work in partnership with OHA staff and the principals at partner school sites to identify tasks and projects that meaningfully contribute to the entire school community, with an emphasis on increasing attendance for those struggling with chronic absenteeism. Education Ambassadors are role models who exhibit "good neighbor" qualities in support of the full-service community school model.

Resident Leadership Center (RLC)

This West Oakland facility is available to OHA residents who have completed a Leadership Training and to Resident Advisory Board Members, this innovative space provides our Resident Leaders a place with resources to work to create positive changes within the City of Oakland. Developed by and for our resident leaders who work on civic engagement activities, these leaders have access to facilities to conduct meetings or trainings, participate in workshops, access computers, and obtain office support for various projects in this professional office setting. The center is a place that nurtures community empowerment and local initiatives to create an inclusive, healthy community for all.

<u>Public Housing Participation in Homeownership</u>

The Homeownership Program offers monthly subsidized assistance to qualified HCV residents purchasing a home. Residents interested in the program are offered an initial homeownership readiness assessment and invited to attend a question-and-answer session. Once the initial assessment is reviewed, staff refers residents to local partners that provide comprehensive first-time homebuyer education, provide HUD-certified first-time homebuyer certifications, and assist with building savings and credit. OHA also offers its own in-depth orientation to educate residents on the details of the HCV Homeownership Program. After residents complete their purchase, staff continue to provide ongoing case management, homeowner workshops, and other support to residents. In FY 2023, 3 residents purchased homes utilizing this program, and 123 homes purchased since inception of this program.

3.	Actions taken to provide assistance to troubled PHAs –			
	This is not applicable to OHA.			

CR-35 - Other Actions 91.220(j)-(k); 91.320(i)-(j)

1. Actions taken to remove or ameliorate the negative effects of public policies that serve as barriers to affordable housing such as land use controls, tax policies affecting land, zoning ordinances, building codes, fees and charges, growth limitations, and policies affecting the return on residential investment. 91.220 (j); 91.320 (i)

The City continues to examine regulatory and other barriers to affordable housing in an ongoing effort to ensure all Oaklanders have access to safe and affordable housing.

The 2015-2023 Housing Element identified policy direction to meet the housing needs of the City, examined barriers to affordable housing, and how to address these limitations. As such, the plan included an overview of updated housing policies and programs and identified locations that can accommodate future housing.

To encourage housing production and reduce regulatory barriers, the City made changes to its General Plan to encourage more housing in the City, near job centers, with access to transportation and other services. Actions taken by the City to reduce the impact of barriers to affordable housing include the following:

- Increased residential densities, especially in higher income neighborhoods like Rockridge.
- Created mixed use housing opportunities along major transportation corridors.
- Created an Affordable Housing Overlay that covers all fire-safe residential and commercial zones in the City of Oakland. This new overlay will allow 100% affordable housing to use a fully ministerial approval process, access bonus height and unlimited density within the building envelope and eliminates parking requirements for these projects.
- Created another overlay that allows for ministerial approval of residential projects on identified Housing Element sites, provided the projects are at least 20 percent affordable.
- Committed to study a Community Opportunity to Purchase/Tenant Opportunity to Purchase ordinance
- Financial assistance to developers of affordable housing
- Use of density bonuses and other regulatory tools to increase the supply of affordable housing to all income levels.
- Pledged to study impact fee levels and inclusionary housing requirements to ensure that new development provides fair community benefits.
- Committed the City to continue existing tenant protection programs and launch a rental registry program.

The 2022 Housing Element Annual Progress Report details the City's progress against the goals and actions outlined in the 2015-2023 Housing Element. For calendar year 2022 progress, please see the Summary Tab, Table D and Table H of the <u>City of Oakland 2022 Housing Element Annual Progress Report</u>.

Jurisdiction	Oakland	
Reporting Year	2022	(Jan. 1 - Dec. 31)
Planning Period	5th Cycle	01/31/2015 - 01/31/2023

Building Permits Issued by Affordability Summary		
Income Level		Current Year
Very Low	Deed Restricted	393
	Non-Deed Restricted	0
Low	Deed Restricted	166
	Non-Deed Restricted	0
Moderate	Deed Restricted	78
	Non-Deed Restricted	0
Above Moderate		1272
Total Units		1909

Note: Units serving extremely low-income households are included in the very low-income permitted units totals

Units by Structure Type	Entitled	Permitted	Completed
SFA	23	38	24
SFD	104	21	29
2 to 4	30	19	31
5+	3313	1544	3158
ADU	342	287	143
MH	0	0	0
Total	3812	1909	3385

Total	301Z	1303	3303
Housing Applications Summary			
Total Housing Applications Submitted:			410
Number of Proposed Units in All Application	s Received:		3,128
Total Housing Units Approved:			1,735
Total Housing Units Disapproved:			0

Use of SB 35 Streamlining Provisions		
Number of Applications for Streamlining	8	
Number of Streamlining Applications Approved	8	
Total Developments Approved with Streamlining	8	
Total Units Constructed with Streamlining	0	

Units Constructed - SB 35 Streamlining Permits			
Income	Rental	Ownership	Total
Very Low	40	0	40
Low	113	0	113
Moderate	38	0	38
Above Moderate	2	0	2
Total	193	0	193

City of Oakland 58 2022/23 CAPER

In February 2023, The California Department of Housing and Community Development found Oakland's 2023-2031 Adopted Housing Element in full compliance with State Housing Element Law (Article 10.6 of the Gov. Code) for the next eight-year update, along with the first portion of a comprehensive update of its General Plan. The updated Housing Element identified policy direction to meet the current and projected housing needs of the City, examined barriers to affordable housing, and how to address these limitations.

2. Actions taken to address obstacles to meeting underserved needs. 91.220(k); 91.320(j):

• <u>Community Development & Engagement (CDE)</u>:

CDE administers CDBG, Emergency Rental Assistance Program, and Council-Directed allocations for programs that target Oakland residents living low- and moderate-incomes, who in most instances have underserved needs for housing, economic development assistance, equitable access to public facilities that serve the community homeless and affordable housing efforts (preservation, projection, and acquisition). Outreach and education to the community, informing Oakland residents of available resources, programs, projects, and reference to relative legislation and community feedback/participation opportunities provides another opportunity to address obstacles to meeting underserved needs.

- Community Homelessness Services (CHS): We know black Oakland residents are overrepresented in the homeless population. CHS has developed a Capacity Building program to identify homeless service organizations with leaders who identify as and understand the needs of the homeless population. This program is intended to better support and improve outcomes amongst homeless services. The first cohort concluded in June of fiscal year 21/22. Currently 3 organizations of this 8 organizations cohort have been awarded contracts with the City of Oakland. The second cohort of the program began in winter 2022. Participants are set to graduate from the program this coming November. Both cohort members will be invited to engage in ongoing TA over the next fiscal to continue to strengthen their ability to provide high level services to the homeless community and to enhance their competitiveness in the bidding process. In addition to enhancing our service delivery providers, CHS is also incorporating feedback and the expertise of individuals with first-hand experience of homelessness.
- Economic & Workforce Development Department (EWDD): EWDD's Business Development Division launched the Remote Business Assistance Center (BAC) pilot in September 2021, now called the Neighborhood Business Assistance (NBA) program. A key service of the Neighborhood Business Assistance program is to bring City business services to the community such as assistance with permitting. Since September 2021, City staff have held free, thirty-minute one-on-one appointments for entrepreneurs and business owners at five neighborhood libraries, which were selected based on suitability of available City facilities, anticipated interest within the business community and equitable access for previously under-served neighborhoods. In January 2022, a 6th location in the Dalziel Building in Downtown Oakland was added and has proven to be among the top-serving locations. Appointments can be booked online or by phone, and support and information can also be accessed directly via a hotline, email, or via an online form. By making appointments available in the neighborhoods, the City can deliver services in historically underinvested areas of East Oakland and West Oakland and address digital barriers by offering in person rather than virtual support. Through staff and partnerships with business support organizations, the City has been able to offer in- person assistance in English, Spanish, and Vietnamese. Assistance in other languages is provided using the City's over-thephone interpretation service.
- **HOME:** The City has taken a number of measures to address obstacles in meeting underserved needs, which involved deeper coordination with the City's Race and Equity

Department, increased access to Federal, State, and local fund resources, and the adoption of the Housing & Community Development (HCD) 2021-2023 Strategic Action Plan.

RACIAL EQUITY WORK: Findings from the Oakland Department of Race & Equity's Oakland Equity Indicators Project demonstrate broad disparity in services, resources, outcomes, and opportunities among underserved Oaklanders, including in a range of indicators related to housing access and affordability.

It is our goal to: 1. eliminate systematic causes of racial disparities in City government; 2. promote inclusion and full participation for all residents of Oakland; and 3. reduce race-based disparities in our communities.

The City of Oakland has taken the following actions to address disparity in services and resources:

- Initiating the Oak WIFI Project to provide free internet access for students, seniors, job seekers, small businesses, the underserved, and unconnected.
- The Local Employment Program for City construction projects, which established an employment goal of 50% of the total project workforce hours be performed by Oakland residents and minimum of 50% of all new hires to be performed by Oakland residents. The program partners with community-based organizations who refer a continuous pool of construction workers to the City, serving a variety of clients of all races, languages, skill levels and physical abilities.
- Living Wage Ordinance Effective July 1, 2019, which increased Oakland's Living Wage. Oakland Living Wage rates increase annually and improves the economic situation for those working in minimum wage jobs.

Moreover, in 2021 the City adopted the Housing & Community Development (HCD) Strategic 2021-2023 Action Plan, a two-year action plan to better align City policy, resources and programs, deepening Oakland Protection and Preservation activities while laying the groundwork to support a significant infusion of new capital to support the creation of affordable housing commensurate with the need.

Oakland HCD's 2021-2023 strategic plan identified a gap of over \$457 million to fund the affordable housing required by the previous RHNA cycle's target and forecasted a need for even more funds to meet the current RHNA cycle's targets. The Oakland City Council therefore authorized Bond Measure U, which was placed on the November 2022 ballot for voter consideration. Oakland voters passed Measure U, the Affordable Housing Infrastructure Bond, with 75.33% in support – surpassing the required 66.67%.

Oakland HCD's 2023-2027 Strategic Action Plan (published in FY 22/23) refreshed its 2021-2023 predecessor which offered actions aligned with the Committee to House the Bay Area (CASA)'s Three "P" Framework. This framework identifies new housing production, the preservation of existing affordable housing, and tenant protections as a three-pronged approach to address the region's housing crisis. Building on this, the 2023-2027 Strategic Action Plan centers race and equity in how the City of Oakland addresses the Three Ps and administers its funds and programs for years to come.

The HCD Strategic Action Plan 2023-2027 focuses on the highest priorities of addressing homelessness, housing for extremely low income (ELI) households, deep racial inequities, displacement, and impacts from the COVID19 pandemic. The Plan outlines strategies for each of the Three Ps, and the description of each strategy includes which needs the strategy meets and a brief assessment of its impact on housing affordability and housing security. The impact is categorized as low, medium, or high based on varying criteria, as described below:

• For Protection, impact is defined as how closely it aligns with HCD's mission of creating housing stability and security for low-income tenants and homeowners at risk of losing their homes, preventing homelessness, and ensuring community awareness of and compliance with tenant protection laws.

 For Production and Preservation, impact is defined as how closely it aligns with HCD's mission of creating new affordable units, deepening affordability, and targeting the City's subsidy by leveraging other sources. To this end, determination of impact level is based on the number of restricted affordable units created, number of extremely low-income units created, and efficiency of subsidy spent per unit.

Analyses supporting the HCD Strategic Action Plan 2023-2027 clearly point to the City's needs for deeper affordability, more affordable housing production, and targeted interventions. Ongoing data analysis continues to guide the City of Oakland's strategies to protect and house its residents. The Strategic Action Plan sets forth a guiding framework centered on racial equity and focused on the following:

- Address historic racial inequity
- Create housing opportunities for extremely low-income residents
- Prevent displacement of Oakland residents
- End family homelessness in Oakland
- Target COVID relief and response resources
- Create moderate income homeownership opportunities

"In order to make housing opportunity work for all residents of Oakland, our equitable housing strategy will both address specific barriers faced by those most impacted by disparities and contribute to shifting the culture of the City to focus on accountability to underserved Black Indigenous People of Color (BIPOC) communities for our outcomes." – Darlene Flynn, City of Oakland Department of Race & Equity.

The Oakland HCD Strategic Action Plan 2023-2027 applies a race and equity lens to the City's housing investments and services in four ways:

- Transparent and regular reporting on outcomes disaggregated by race
- Clear, Americans with Disabilities Act (ADA)- compliant, and accessible information provided in multiple languages to the public;
- Anti-displacement and housing production programs, policies, and initiatives focused on the most impacted, most vulnerable populations; and
- Access and opportunity pathways to and for BIPOC developers, service providers, and other contractors to the resources that the City has to offer in the conduct of its housing work.

To provide more immediate housing solutions and stability for existing tenants and unsheltered residents, the City is intending to develop 2,752 affordable housing units over the next 5 years where it will invest 28% of its available resources to preservation and acquisition/conversion opportunities and 72% into new construction. With these projections and current funding sources, Oakland HCD estimates meeting 19% of its low and very low-income RHNA targets between 2023 and 2027 using \$481,333,840 in Measure U and local funds combined (1,951 of 10,261 housing units). Preservation and rehabilitation activities do not count towards the City's low- or very-low income RHNA targets at the present time.

For more information about Housing & Community Development's 2023-2027 Strategic Action Plan, please visit: https://cao-94612.s3.amazonaws.com/documents/HCD-2023-2027-Strategic-Action-Plan.pdf

Oakland Housing Authority:

At end of the FY 2021 and with the pandemic still presenting significant challenges to public health, HUD allocated new vouchers to housing authorities throughout the country to assist vulnerable individuals and families experiencing or at high risk of

homelessness. OHA received an allocation of 515 Emergency Housing Vouchers (EHVsAs a demonstration of the overwhelming demand to assist the most vulnerable populations, OHA leased over the allocation of 515 Emergency Housing Vouchers (EHVs) to assist individuals and families experiencing or at high risk of homelessness. An interdepartmental team managed the deployment of these vouchers and OHA applied for, and was awarded, 81 Stability Vouchers (SV) designed to reach the same population. As required, OHA created a Memorandum of Understanding to replicate the innovations developed during the EHV project and plans to use the SVs to maintain stable housing for the over-leased EHV families, allowing quick and resourceful utilization of the SVs. HUD recognized OHA with an Award of Appreciation for teaching Best Practices on leasing EHVs to a HUD roundtable event involving PHAs nationwide. Incentives pioneered during the EHV deployment, sparked a year-long project to research, survey and build on these successful tools and expand them to other programs. These expanded incentives encouraged strong landlord partnerships and delivered much needed services and resources to families often struggling to supply and furnish a home after moving from the street. Fifty-one (51) EHV owners received capital improvement payments, totaling \$52,220, to make HQS fail related repairs through the EHV program. Additionally, EHV services fee funding was used to pay \$395,000 in sign on bonuses for owners associated with these special purpose vouchers.

By expanding the Sponsor-based Housing Assistance Program (SBHAP) and creating the Building Bridges Key to Home initiative, OHA embraced more than 134 unhoused families with children adding to the overall strength and impact of the local, non-traditional (LNT) MTW programs.

OHA plans to fund a local capitalized operating agreement for a 15-year term for project Homekey funding recipients to provide operating fund subsidy for the Coliseum Way, the Phoenix, and Piedmont Place projects.

Residential Lending:

The City's Residential Lending Services (RLS), Housing Rehabilitation program aims to remove barriers that impact low-income families, disabled person, elderly and their ability to access financing and housing support resulting in deferred maintenance, health hazards, housing code violations and neighborhood deterioration. Homeowners that obtain financing, secure housing preservation, long-term affordability, and generational wealth for their families. A range of resources are available, including 0% - 3% loan financing and grants for emergency repair, home maintenance, accessibility improvements, lead-safe paint remediation and accessory dwelling units. Mortgage underwriting, a dedicated Rehabilitation Advisor, construction monitoring, a lead-risk assessment and termite report are free of charge to the homeowner. To further optimize a homeowner's access to resources, RLS partners with Alameda County Healthy Homes and Alameda County Social Services for relocation services, minor home repair, lead-based paint remediation and education. Additionally, RLS refers homeowners to the Housing and Economic Rights Advocates (HERA) of Oakland for case management, legal support relocation and other support services. RLS also aims to improve energy efficiencies and collaborates with public utilities, energy specialist and community-based housing rehabilitation partners to leverage knowledge and resources. These partnerships help in the development of best practices and innovative approaches to energy retrofits and electrification.

3. Actions taken to reduce lead-based paint hazards. 91.220(k); 91.320(j)

Housing Rehabilitation: The City's residential rehabilitation programs have included LBP hazard education within the initial phase of the application process, since 1992. The Rehabilitation Advisors who have direct advisory responsibility to the homeowner during the actual rehabilitation construction work have all received a minimum of 40 hours training in identification, testing and available remediation methodologies for lead paint hazards and must obtain California Department of Public Health Lead Supervisor Certification. Also, all Contractor agreements incorporate work descriptions to address compliance with lead paint regulations and safe work practices. Rehabilitation Advisors as part

of project monitoring also verify compliance with Lead safe practices. All Home Maintenance Improvement Program and Lead-Safe Homes Paint Program projects receive a lead hazard risk assessment and rehabilitation work must pass lead hazard clearance upon completion.

Actions planned to reduce lead-based paint hazards under the HOME program are listed in Section SP-65. The following is a summary of those actions. The City of Oakland, Residential Lending and Alameda County Community Development Agency's Healthy Homes Department (ACHHD) will address LBP hazards and increase access to housing without LBP hazards by conducting outreach and training, providing technical assistance, and completing lead-safe repairs that will also include healthy housing repairs and other rehabilitation services to residents and property homeowners in the City of Oakland and Alameda County. The programs will make approximately 100 units of low-income housing with young children or pregnant woman lead-safe. Complete healthy housing assessments and interventions in each of these units, coordinate with agencies and communitybased organizations to bring additional health and safety resources and strengthen community capacity for addressing and incorporating lead safety compliance and healthy housing principles. A Lead-Safe Housing Listing has been established that informs the renting community of housing units that have been made safe from lead-based paint hazards. Only units completed through the program are eligible for the Lead Registry. These units were determined to be lead safe following their participation in the City of Oakland, Residential Lending and Alameda County Affordable Lead-Safe Housing Program funded by the U.S. Department of Housing and Urban Development's Office of Healthy Homes and Lead Hazard Control.

4. Actions taken to reduce the number of poverty-level families. 91.220(k); 91.320(j)

In FY 2022/23, the Alameda County-Oakland Community Action Partnership (AC-OCAP) received \$1,424,230 in Community Services Block Grant (CSBG) funding to support 20 internal and external anti-poverty organizations and events. As a result,, Oakland and the surrounding Alameda County (excluding the City of Berkeley) low-income population received job readiness, employment, and entrepreneur training; access to free legal services; credit repair and assistance; free tax preparation; opportunities for civic engagement; housing, case management, wrap around support services, and job placement assistance for families and veterans, disconnected youth, and new Americans.

AC-OCAP's Community Economic Opportunity (C.E.O. Network) continued to serve low-income Alameda County (excluding the City of Berkeley) residents. With AC-OCAP's partnership, 2,500 summer lunches were served in Oakland; 537 low-income individuals were housed and 293 were in Oakland; 130 low-income residents were employed and 89 were Oakland residents; 10,050 low-income residents received free tax preparation.

5. Actions taken to develop institutional structure. 91.220(k); 91.320(j)

Oakland Department of Housing & Community Development (HCD) is responsible for managing HUD grant programs, developing housing policy, and administering the Rent Adjustment Ordinance and HCD Strategic Action Plan. There are six sections within the department (1) Community Development & Engagement, (2) Housing Development Services, (3) Rent Adjustment Program, (4) Residential Lending/Rehabilitation services, (5) Strategic Initiatives and (6) Fiscal & Administrative services. Under Interim Director Emily Weinstein, HCD management meets not less than bi-weekly; the department (all-staff) meets monthly, and coordination between City departments and other jurisdictional bodies connect as regularly as needed to promote direction, practices and relationships to further the protection, preservation and production of affordable housing, other community development activities needed, and to support the preparation, prevention and response to COVID impacts on Oakland residents as it pertains to keeping extremely low-to moderate-income residents housed and provide needed service to the homeless and persons with HIV/AIDS.

6. Actions taken to enhance coordination between public and private housing and social service agencies. 91.220(k); 91.320(j)

Measure U Affordable Housing Infrastructure Bond

Oakland HCD's previous 2021-2023 strategic plan identified a gap of over \$457 million to fund the affordable housing required by the previous RHNA cycle's target and forecasted a need for even more funds to meet the current RHNA cycle's targets. The Oakland City Council therefore authorized Bond Measure U, which was placed on the November 2022 ballot for voter consideration. Oakland voters passed Measure U, the Affordable Housing Infrastructure Bond, with 75.33% in support – surpassing the required 66.67%. The program guidelines set forth below are in accordance with the City's Affordable Housing and Infrastructure Bond Law adopted by Oakland City Council in City Ordinance 13403 C.M.S., dated November 29, 2016, and codified in Chapter 4.54, Article IV, of the Oakland Municipal Code. Funding from Measure U expands City affordable housing development programs that previously received funding from Measure KK, the 2016 predecessor to Measure U. Measure KK funds provided \$100 million to help fund the construction of 721 new construction units, the preservation of 420 existing affordable housing units, and the acquisition and conversion of 420 units to affordable housing. In total, Oakland was able to produce 1,561 units of affordable housing by leveraging Measure KK funds in combination with other local and County funding sources. Like Measure KK, Oakland HCD anticipates leveraging Measure U affordable housing funds with non-City sources at approximately \$4 for every \$1 of City subsidy, to maximize the impact of these dollars. Although funding for new construction of affordable housing was extremely limited under Measure KK at \$7 million, City projects were also able to substantially leverage additional bond funds from Alameda County's Measure A1, which allowed new construction projects to leverage other funding to a degree we are not able to continue with Measure U. Measure A1 funding is largely drawn down, and Oakland will not be able to rely on leveraging to this degree in the near future. With these projections and current funding sources, Oakland HCD estimates meeting 19% of its low and very low-income RHNA targets between 2023 and 2027 using \$481,333,840 in Measure U and local funds combined (1,951 of 10,261 housing units). Measure U funds will create a total of 2,752 units.

Affordable Housing Loan Programs

Funds are allocated via competitive process through several Notice of Funding Availability (NOFA) processes: one for New Construction, another for Acquisition and Conversion to Affordable Housing (ACAH) of existing market rate units, and a third for rehabilitation and extension of affordability restrictions for Rehabilitation of Affordable Housing (already restricted). Although the NOFA had typically been published annually, and tied to tax credit funding rounds, the explosion of funding sources at the state level has led to unpredictable State funding cycles. Between that and staffing/funding restrictions, staff have issued NOFAs in rotation, although with sufficient staffing and more consistent funding, would endeavor to return to annual funding cycles.

Housing Development Services and Homeownership Programs

Works with affordable housing developers, land trusts and other community organizations to increase the availability of affordable housing in Oakland through new and rehabilitated projects. Provides information, education, and financial assistance to first-time homebuyers. Addresses issues of community reinvestment, predatory lending, and expansion of homeownership.

7. Identify actions taken to overcome the effects of any impediments identified in the jurisdiction's analysis of impediments to fair housing choice. 91.520(a)

In February of 2020, Oakland as part of the Alameda County regional collaborative of participating jurisdictions, released the <u>Alameda County Regional Analysis of Impediment to Fair Housing Choice</u>. Impediments identified include:

Increase in segregation between whites and minorities

- Low Homeownership and disproportional rental rates for minorities
- Decreasing minority populations
- Displacement of minority residents
- Areas with higher levels of minority residents have less access to proficient schools, jobs, and environmental health
- Rising median rents
- The wage needed to rent an average housing unit in the county (in 2020) was \$44.79/hour (\$93,000/year)
- Increase in homelessness
- Minority households have the highest rate of dipropionate housing needs
- Disparities in the rate of mortgage approvals for minorities.
- Disability, race, and familial status are the most common bases of housing discrimination complaints

The City of Oakland annually contracts with East Community Law Center, who partners with Centro Legal, Causa Justa::Just Cause, and ECHO Housing to provide housing related legal services including consultations, limited scope, and direct representation services to prevent homelessness and to promote self-sufficiency and provision of information, and advisory support. Also, under the City's ERAP, three partner agencies provide housing related legal services, housing stability services and outreach/education around the ERAP and eviction moratorium rights to keep Oakland residents housed. The City's ERAP program has maximized its spending allocation and will be sunsetting in FY 23/24 with the remaining disbursement of funds for waitlisted applicants.

Efforts to eliminate homelessness through rapid rehousing, shelter, transitional housing, and inventory of deeply affordable housing continues in this effort to eliminate housing and housing service disparities throughout Oakland.

ERAP, Relocation, and Information and Referral efforts to decrease displacement of lowand moderate-income residents of Oakland, who are predominately Black (over 50%), 16% multi-racial, 4% Asian, 10 % White and 16% missing race and ethnicity status. 26% identify as having Latinx (Hispanic) ethnicity. Over 87% of Oakland renters under these programs have incomes at 30% AMI and below and another 11% and 30-50% AMI.

Technical and financial assistance is provided to small businesses located in and/or serving low-income areas through the City's Business Assistance Center, East Oakland Development Corp, Mainstreet Launch and Construction Resource Center training agency for contractors and tradespersons.

Living Wage and Minimum Wage limits for Oakland are raised annually. The Rent Adjustment Ordinance regulates allowable increases in rent to once a year, not to exceed the Consumer Price Index (CPI) increase plus the lower of 10% or 5% plus the percent change in cost-of-living set by California.

Efforts to preserve current inventory of rental and owner-occupied units are provided through the City Residential/Rehabilitation programs through grants and loans for minor and larger home repairs, lead paint remediation, emergency repairs, and installation of ramps and bars and other assistance for persons with disabilities.

For other efforts to address identified impediments to Fair Housing, please see the draft Housing Element report for the City of Oakland.

CR-40 - Monitoring 91.220 and 91.230

Evaluate the jurisdiction's progress in meeting its specific objectives for reducing and ending homelessness through:

 Describe the standards and procedures used to monitor activities conducted in furtherance of the plan and used to ensure long-term compliance with requirements of the programs involved, including minority business outreach and the comprehensive planning requirements:

The City monitors CDBG, HOPWA, HOME and ESG subrecipients and projects to ensure compliance with program, fiscal and planning requirements under each grant. Monitoring includes review of monthly invoices and client reports, annual on-site monitoring of financial records, program, and client files. Project coordinators/staff are assigned to conduct on-site visits, priority given to those agencies who are newly funded and who maintain "at risk" indicators.

Findings from the Fiscal Services monitoring are completed by the City's Fiscal Office. Service providers completed monthly reports for the Project Administrators on the units of service provided, the cost of providing the service, who the service was provided to, and any problems encountered during the month. These reports are reviewed monthly with each request for reimbursement submitted to the City. Going forward, the quarterly reporting requirements will be implemented to decrease the frequency of reporting, also giving ample time to verify data submitted prior to the due date for the following report.

A public hearing is held each year to provide performance and evaluation information for CDBG, HOME, HOPWA and ESG funded activities. This report is posted for public review and comment, providing an opportunity citizen participation and feedback regarding the funded services and programs reported.

The Contract Compliance Unit, under the City Administrator's Office, reviews construction contracts for compliance with L/SLBE (Local/Small Local Business Enterprise) goals and payment of prevailing wages.

Environmental Review Requirements:

The Department of Housing and Community Development (DHCD) is certified by the U.S. Department of Housing and Urban Development (HUD). DHCD conducts the National Environmental Policy Act (NEPA) environment assessments on all projects receiving federal funds. In addition, DHCD is in compliance with all requirements under the California Environmental Quality Act (CEQA) for environmental assessments.

Community Homelessness Services (CHS): CHS practices regular monitoring of program operators and the City of Oakland programs they manage. The monitoring process is separated into two components: Fiscal Monitoring and Program Monitoring. Fiscal monitoring for all CHS programs is conducted by Human Services Department (HSD) Budget and Fiscal Division staff Program monitoring is conducted by program staff within CHS. Program monitoring includes a review of universal elements required of all programs and agencies funded by the City of Oakland, and additional requirements specific to CHS. Every new grantee that has held a contract with the City for less than three years is to be monitored, at a minimum, once during the contract period. Long-term grantees with a positive monitoring track record that continue to provide the same or similar services may be monitored every other contract period, or up to three years apart. The primary purpose of the monitoring is to ensure compliance with contract requirements and includes a review of both pro-gram compliance and broader organizational compliance. Any areas of noncompliance will be identified and necessary actions to come into compliance will be explained to the grantee. To conduct the file review, at least seven files are selected at random from client files. Some of the files reviewed are for clients that are currently being served and some for cases that have been closed within the last year or since the last monitoring. The purpose of the file review is to verify information reported in HMIS, to confirm that all required documentation is being kept in each file, and to ensure the appropriate use of case notes. For each finding, the summary or monitoring report must specify what corrective action is required and by when the grantee must take the required action. The grantee must correct findings or serious consequences (such as termination of the contract, recapture of funds, etc.) may occur. Instances where a deficiency does not constitute a finding, or where non-compliance may occur in the future because of the weakness in the grantee's operations should be presented as concerns. For each concern, specific recommendations for improvement are included. The grantee has the option of following or not following these recommendations. If findings are not resolved within the time frame indicated, including any extensions granted by CHS staff, the monitor consults with their supervisor regarding the next appropriate course of action. During FY 21-22 CHS performed virtual monitoring's of all COC & ESG funded programs, altering the face-to-face monitoring process to be able to conduct monitoring tasks virtually during the pandemic. Desk Audits, file reviews, program staff interviews and follow ups were all completed during the COVID pandemic. Monitoring will occur annually for all subrecipients starting in FY 23-24.

Citizen Participation Plan 91.105(d); 91.115(d)

Describe the efforts to provide citizens with reasonable notice and an opportunity to comment on performance reports.

<u>Community Development & Engagement:</u> The City of Oakland CAPER is prepared by staff in the City's Department of Housing and Community Development (DHCD) Community Development and Engagement (CDE) Division, the lead agency for reporting of the HUD formula grants. In preparing the report, the DHCD consults with other City departments, public agencies, Oakland Housing Authority (public housing), private and nonprofit housing and social service providers, in addition to private and public funding agencies.

The 2022/23 CAPER was published and posted online for citizen review and comment for a 15-day period as mandated by 24 CFR 91.520(a) prior to the February 20, 2024, public hearing, and City Council meeting. The City of Oakland's draft 2022/22 CAPER was published for public review and comment on February 1, 2024, through February 15, 2024. Notices of publication of the CAPER were posted in the following newspaper publications: The East Bay Times (Tribune) The Post, El Mundo, and Sing Tao. Copies of the draft report were also made available online at:

https://www.oaklandca.gov/news/notice-of-public-hearing-publication-and-requests-for-public-comments-on-the-city-of-oaklands-consolidated-annual-performance-and-evaluation-report-caper-for-fy-2022-2023

Citizens are encouraged to review and provide comments that are in turn recorded and included in the final submission of the CAPER to the U.S. Department of Housing & Urban Development (HUD) as well as to the Oakland City Council. Per the City's public notice released regarding the CAPER, public comments are received via email at cde@oaklandca.gov or via postal service at City of Oakland Department of Housing and Community Development, 250 Frank Ogawa Plaza, Suite 5313, Oakland, CA 94612, Attention CDE Manager.

A public hearing regarding the 2022/23 CAPER is scheduled for February 20, 2024, following a February 13, 2024, Community and Economic Development Committee Meeting, as another opportunity to obtain residents' views and questions regarding the goals and accomplishments in housing, community development, public services, strategies, and outcomes reported in the CAPER. Notices of the hearing were distributed in the same manner as described above and are posted on the City of Oakland's website, on the Office of the City Clerk's web page at: https://oakland.legistar.com/calendar.aspx. Currently, all City Council Meetings are held virtually via Zoom. Meeting ID, agenda and instructions are provided on this

site as well in addition to reasonable accommodation for persons with disabilities and non-English speaking residents of Oakland upon request.

Human Services: Under the City's PATH Strategy, ESG funds are allocated through a competitive process to select agencies that meet the priority needs. Proposed allocations are approved by the City Council and are subject to public review and comment consistent with the public review process for all City Council actions. Specific to objectives for reducing and ending homelessness, the City's Community Homelessness Services Division provides for reasonable notice and opportunity for public comments the following: Under HOPWA, Oakland is awarded as an Oakland Eligible Metropolitan Statistical Area that consist of Alameda & Contra Costa Counties. Funds are allocated based on the total of re-ported AIDS cases in the two counties, as reported by the Office of AIDS in their Annual AIDS Epidemiology Report. Priorities are set and published by each County for the use of HOPWA funds. Within the Oakland EMSA, HOPWA funds are used to: develop housing for persons with HIV/AIDS and their families; fund property acquisition and rehabilitation to increase HIV/AIDS housing inventory; maintain current inventory of HIV/AIDS housing within the Oakland EMSA; and to provide HIV/AIDS services including, but not limited to information and referral services, short term rental and utilities assistance, and other sup-port services to assist HIV/AIDS clients and their families to stabilize their lives while housed. Emergency Solutions Grant (ESG) allocations prioritizes rapid rehousing services, shelter, outreach, Homeless Management In-formation System (HMIS) activity, and other services that assist persons living on the streets and in shelters. Under the City's PATH Strategy, ESG funds are allocated through a competitive process to select agencies that meet the priority needs. Proposed allocations are approved by the City Council and are subject to public review and comment consistent with the public review process for all City Council actions.

CR-45 - CDBG 91.520(c)

Specify the nature of, and reasons for, any changes in the jurisdiction's program objectives and indications of how the jurisdiction would change its programs as a result of its experiences.

Economic & Workforce Development: N/A

Affordable Housing: For affordable housing activities, through the update to the 22/23 Annual Action Plan, the City maintain priorities of affordable housing, homeless solutions, economic development, Public Services, neighborhood stabilization and public facility/infrastructure improvements as established through the 2020/21 - 2024/25 Con Plan and in alignment with HCD's 2021-2023 Strategic Action Plan.

Oakland HCD's 2021-2023 strategic plan identified a gap of over \$457 million to fund the affordable housing required by the previous RHNA cycle's target and forecasted a need for even more funds to meet the current RHNA cycle's targets. The Oakland City Council therefore authorized Bond Measure U, which was placed on the November 2022 ballot for voter consideration. Oakland voters passed Measure U, the Affordable Housing Infrastructure Bond, with 75.33% in support – surpassing the required 66.67%.

As a strategic funding priority, to provide more immediate housing solutions and stability for existing tenants and un-sheltered residents, the City shifted its focus to invest in 2022 and 2023, 50% of its available resources in preservation and acquisition/conversion opportunities and 50 into new construction as funding allowed.

To best focus resource impacting affordable housing and homelessness in Oakland, City adopted and included in its 22/23 AAP, the Three P Approach: Protection, Preservation and Production of affordable housing. With this as the framework, the CDBG grant dedicated 30% of its funding to new initiatives around addressing the City's homelessness crisis. One initiative was a homelessness prevention pilot intended to provide services to residents most at risk of becoming homeless. In partnership with Bay Area Community Services (BACS) as the lead administrative agency in a collaborative of non-profit partners, as well as both Stanford's Changing Cities Research Lab and the Housing Initiative at Penn as evaluation partners, Oakland HCD's homelessness prevention pilot program is designed as a three-pronged approach: flexible financial payments, wrap around services and legal support. Another initiative was to support the City's ongoing efforts during the COVID pandemic to stop tenant evictions through providing legal support and rental assistance. The remainder of the CDBG grant award supported housing programs (owner-occupied rehabilitation for preservation); homeless solutions (services and capital improvements of homeless facilities); economic development activities (supporting businesses in low-income areas with technical and financial assistance); public facility capital improvements and COVID related services supporting rental assistance, housing stability, outreach and education, and housing related legal services to the most vulnerable populations of Oakland.

Oakland HCD's 2023-2027 Strategic Action Plan refreshed its 2021-2023 predecessor which offered actions aligned with the Committee to House the Bay Area (CASA)'s Three "P" Framework. This framework identifies new housing production, the preservation of existing affordable housing, and tenant protections as a three-pronged approach to address the region's housing crisis. Building on this, the 2023-2027 Strategic Action Plan centers race and equity in how the City of Oakland addresses the Three Ps and administers its funds and programs for years to come.

3. Does this Jurisdiction have any open Brownfields Economic Development Initiative (BEDI) grants?

No.

4. [BEDI grantees] Describe accomplishments and program outcomes during the last year.

Not Applicable

CR-50 - HOME 91.520(d)

Include the results of on-site inspections of affordable rental housing assisted under the program to determine compliance with housing codes and other applicable regulations

Please list those projects that should have been inspected on-site this program year based upon the schedule in §92.504(d). Indicate which of these were inspected and a summary of issues that were detected during the inspection. For those that were not inspected, please indicate the reason and how you will remedy the situation.

	Inspected during	
Project Name	program year?	Why Not Inspected: Remedy
		Postponed due to Covid-19/Shelter In Place
		order. Inspections to resume in next pro-
1701 MLK	No	gram year.
		Postponed due to Covid-19/Shelter In Place
Allen Temple Manor (Allen Temple Arms		order. Inspections to resume in next pro-
IV)	No	gram year.
		Postponed due to Covid-19/Shelter In Place
		order. Inspections to resume in next pro-
Aurora Apartments	No	gram year.
		Postponed due to Covid-19/Shelter In Place
		order. Inspections to resume in next pro-
Bishop Nichols (Downs Senior)	No	gram year.
		Postponed due to Covid-19/Shelter In Place
		order. Inspections to resume in next pro-
Eastmont Court	No	gram year.
Fruitvale Transit Village	Yes	Inspected 5/2023
		Postponed due to Covid-19/Shelter In Place
		order. Inspections to resume in next pro-
International Boulevard	No	gram year.
		Postponed due to Covid-19/Shelter In Place
		order. Inspections to resume in next pro-
James Lee Court	No	gram year.
Lincoln Court Senior	Yes	Inspected 5/2023
		Postponed due to Covid-19/Shelter In Place
		order. Inspections to resume in current pro-
Lion Creek Crossings I (Coliseum)	No	gram year.
		Postponed due to Covid-19/Shelter In Place
		order. Inspections to resume in current pro-
Lion Creek Crossings III (Coliseum)	No	gram year.
		Postponed due to Covid-19/Shelter In Place
Mandala Cataway Pointal	No	order. Inspections to resume in current pro-
Mandela Gateway Rental	No	gram year.
		Postponed due to Covid-19/Shelter In Place
Marritt Crossing (6th and Oak) Sonior	No	order. Inspections to resume in current pro-
Merritt Crossing (6th and Oak) Senior	No	gram year. Postponed due to Covid-19/Shelter In Place
		order. Inspections to resume in current pro-
Northgate Apartments	No	gram year.
Hortingate Apartificities	INU	Brain year.
Orchards on Foothill	Yes	Inspected 03/2023
Orenards of Footnin	163	Postponed due to Covid-19/Shelter In Place
		order. Inspections to resume in current pro-
Percy Abram, Jr. (Sister Thea Bowman II)	No	gram year.
r cray norum, sr. (dister fried bowindiff)	140	Postponed due to Covid-19/Shelter In Place
Prosperity Place (aka 11th and Jackson)		order. Inspections to resume in current pro-
(New HOME Rule)	No	gram year.
(NEW HOWLE Rule)	IVO	Postponed due to Covid-19/Shelter In Place
		order. Inspections to resume in current pro-
Stanley Avenue	No	gram year.
Starticy Avertac	INO	Brain year.

Provide an assessment of the jurisdiction's affirmative marketing actions for HOME units. 92.351(b)

As a condition of the City of Oakland's Affordable Housing Development Program loan agreements, not less than 180 days prior to project completion, owners must submit proposed marketing and management plans to the City for review and approval. Prior to commencing marketing activities, owners will be required to meet with City staff to review the proposed marketing strategy to ensure that affirmative marketing efforts will be employed.

Marketing plans must include information on strategies for reaching persons and groups not likely to apply including, but not limited to, households that include a member with disabilities. Marketing plans must also include procedures for ensuring that people with disabilities who request accessible features are given preference for occupancy of accessible units, as described below. Management plans must include policies for ensuring reasonable accommodation for persons with disabilities. Management plans must also contain policies and provisions for record-keeping and monitoring. The City will provide written guidance on selection of tenants and reasonable accommodation during occupancy, if requested.

All advertising must display the Equal Housing Opportunity logo and/or the phrase "Equal Housing Opportunity" and a logo and/or slogan indicating accessibility to persons with disabilities. Fair housing posters must be displayed at the project rental or sales office.

Marketing plans must include use of a welcoming statement to encourage people with disabilities to apply for units, as well as a description of available units, accessible features, eligibility criteria, and the application process. The City will provide developers with sample notices, if requested.

Marketing plans must indicate that qualified applicants with disabilities who request accommodation shall receive priority for the accessible units. Open houses and marketing offices must be accessible to allow persons with disabilities to visit the site and retrieve information about accessible units. Owners are required to advertise in newspapers of general circulation, CAPER 70 OMB Control No: 2506- and to provide notice to community groups when units become available.

Marketing includes the use of newspapers of general circulation in Oakland. The managing agent places notices in newspapers, specialized publications, and newsletters to reach potential residents. Applications, notices, and all publications includes a Fair Housing and Equal Opportunity Logo, and the Accessibility Logo. Community media advertisement of the projects may include the following: Oakland Tribune (East Bay Times), Oakland Post, El Mundo (Spanish), Sing Tao Daily Newspaper (Chinese), Eden I&R, Inc., and/or2-1-1- Information and Referral Line.

Consistent with the resident population each development was designed to serve, the marketing of the project must ensure equal access to appropriate size units for all persons in any category protected by Federal, state, and local laws governing discrimination. Owners are required to engage in special outreach to persons and groups in the housing market area who, in the absence of such outreach are not likely to apply for the housing. In determining what special outreach is needed, owners should consider past patterns of discrimination, the racial and ethnic makeup of the neighborhood, language barriers, location, or other factors that might make it less likely that some persons and groups (a) would be aware of the availability of the housing or (b) would be likely to apply for the housing.

Special marketing outreach consideration is given to the following underserved populations:

- a. African Americans
- b. American Indians
- c. Asians and Pacific Islanders
- d. Hispanics
- e. Persons with disabilities and persons with special supportive housing needs
- f. Very low-income households of all types (including persons making the transition from homelessness to permanent housing)

- g. Immigrants and residents with Limited English Proficiency.
- h. Large families Owners are required to advertise in media which are reasonably likely to reach such targeted groups, and to provide notice to community organizations, fair housing agencies, and other similar organizations. A list of local disability organizations and community development boards will be provided by HCD if requested.

HCD also provides developers with sample advertisements if requested. Multilingual advertising is encouraged where such efforts would result in reaching persons and groups not likely to apply. Owners and managers must ensure that people with limited English proficiency are not discouraged from applying or discriminated against and are encouraged to provide translation assistance or referrals to community-based organizations that can assist with translation.

Refer to IDIS reports to describe the amount and use of program income for projects, including the number of projects and owner and tenant characteristics:

During FY 2022/23, the City of Oakland expended the following in program income:

Total	2,007,817.67
2021 Program Income	\$1,907,817.67
2018 Program Income	\$100,000

These funds were spent on two projects: Aurora (3681) and Ancora (IDIS Activity ID 3759). Aurora had previously completed construction and the funds were expended for developer retention release. Ancora Apartments is currently under construction. Please see attached, PR-23 for the HOME program.

Describe other actions taken to foster and maintain affordable housing. 91.220(k) (STATES ONLY: Including the coordination of LIHTC with the development of affordable housing). 91.320(j)

Please see attached Affordable Housing Accomplishments Table, describing actions taken to foster and maintain affordable housing.

CR-55 - HOPWA 91.520(e)

Identify the number of individuals assisted and the types of assistance provided

Table for report on the one-year goals for the number of households provided housing through the use of HOPWA activities for: short-term rent, mortgage, and utility assistance payments to prevent homelessness of the individual or family; tenant-based rental assistance; and units provided in housing facilities developed, leased, or operated with HOPWA funds.

Number of Households Served Through:	One-year Goal	Actual
Short-term rent, mortgage, and utility assistance payments	75	60
Tenant-based rental assistance	0	62
Units provided in permanent housing facilities developed, leased, or operated with HOPWA funds	25	60
Units provided in transitional housing facilities developed, leased, or operated with HOPWA funds	85	39
Total	198	221

Table 14 – HOPWA Number of Households Served

Narrative

The City of Oakland's 2022/23 HOPWA CAPER (HUD form 40110 –D) is also attached to this report for additional details on households served, status of housing development projects, homeless prevention activities, short-term housing and other HOPWA activities provided through the City's 2022/23 fiscal year.

CR-58 – Section 3

Identify the number of individuals assisted and the types of assistance provided

Total Labor Hours	CDBG	HOME	ESG	HOPWA
Total Number of Activities		2		
Total Labor Hours				
Total Section 3 Worker Hours				

Qualitative Efforts – Number of Activities by Program:

	CDBG	HOME	ESG	HOPWA
Outreach efforts to generate job applicants who are Public Housing Targeted Workers				
Outreach efforts to generate job applicants who are Other Funding Targeted Workers.				
Direct, on-the job training (including apprenticeships).				
Indirect training such as arranging for, contracting for, or paying tuition for, off-site training.				
Technical assistance to help Section 3 workers compete for jobs (e.g., resume assistance, coaching).				
Outreach efforts to identify and secure bids from Section 3 business concerns. $ \\$				
Technical assistance to help Section 3 business concerns understand and bid on contracts.				
Division of contracts into smaller jobs to facilitate participation by Section 3 business concerns.				
Provided or connected residents with assistance in seeking employment including: drafting resumes, preparing for interviews, finding job opportunities, connecting residents to job placement services.				
Held one or more job fairs.				
Provided or connected residents with supportive services that can provide direct services or referrals.				
Provided or connected residents with supportive services that provide one or more of the following: work readiness health screenings, interview clothing, uniforms, test fees, transportation.				
Assisted residents with finding child care.				
Assisted residents to apply for, or attend community college or a four year educational institution.				
Assisted residents to apply for, or attend vocational/technical training.				
Assisted residents to obtain financial literacy training and/or coaching.				
Bonding assistance, guaranties, or other efforts to support viable bids from Section 3 business concerns.				
Provided or connected residents with training on computer use or online technologies.				
Promoting the use of a business registry designed to create opportunities for disadvantaged and small businesses.				
Outreach, engagement, or referrals with the state one-stop system, as designed in Section 121(e)(2) of the Workforce Innovation and Opportunity Act.				
Other.				

City of Oakland

Report Date: 09/27/2023

Ancora

Section 3 Summary Report

Economic Opportunities for Low- and Very Low-Income Persons

See page 2 for Public Reporting Burden Statement

U.S. Department of Housing and Urban Development Office of Fair Housing And Equal Opportunity

OMB Approval No. 2529-0043

(exp. 8/31/2007)

HUD Field Office:

City of Oakland

OAKLAND, CA 94612 Jdumas@oaklandca.gov Jonothan Dumas

6. Reporting Period 7/1/2022 - 6/30/2023

- 3. Dollar Amount of Award \$2371571
- 5. Phone (include area code) **510 238-7359**
- 7. Date Reported 09/27/2023

8. Program Code*

9. Program Name

HOME

HOME Investment Partnership

ation (con-

Part I: Employment and Training (** Include New Hires in columns E and F)							
A	В	С	D	E**	F**		
Job Category	Number of New Hires	Number of New Hires that are Sec. 3 Residents	% of Aggregate Number of Staff hours of New Hires that are Sec. 3	% of Total Staff Hours for Section 3 Employees and Trainees	Number of Section 3 Trainees		
CARPENTER	30	5	0.18%	0.01%	0		
CARPENTER AND RELATED TRADES	0	0	0.00%	0.00%	0		
CEMENT MASON	1	0	0.00%	0.00%	0		
DRIVER (ON/OFF-HAULING TO/FROM CONSTRUCTION SITE)	2	0	0.00%	0.00%	0		
DRYWALL INSTALLER / LATHER (CARPENTER)	4	0	0.00%	0.00%	0		
ELECTRICIAN	14	0	0.00%	0.00%	0		
IRON WORKER	14	0	0.00%	0.00%	0		
IRONWORKER	9	4	0.17%	0.01%	0		
LABORER	17	2	0.01%	0.00%	0		
LABORER AND RELATED CLASSIFICATIONS	7	0	0.00%	0.00%	0		
OPERATING ENGINEER (HEAVY & HIGHWAY WORK)	0	0	0.00%	0.00%	0		
PAINTER	8	0	0.00%	0.00%	0		
PLASTERER	0	0	0.00%	0.00%	0		
PLUMBER	8	1	0.01%	0.01%	0		
POWER EQUIPMENT OPERATOR	3	0	0.00%	0.00%	0		
ROOFER	7	0	0.00%	0.00%	0		
SHEET METAL WORKER	5	0	0.00%	0.00%	0		
SPRINKLER FITTER	0	0	0.00%	0.00%	0		
TRUCK DRIVER	0	0	0.00%	0.00%	0		
Totals	129	12	7.40%	0.00%	0		

Report Date: 09/27/2023

Section 3 Summary Report

Economic Opportunities for

Low- and Very Low-Income Persons

U.S. Department of Housing See page 2 for Public Reporting Burden and Urban Development Office Statement

of Fair Housing

And Equal Opportunity

OMB Approval No. 2529-0043

(exp. 8/31/2007)

HUD Field Office:

Recipient Name & Address (street, city, state, ZIP)(email)	2. Federal tract/awar	Identification (con-	3. Dollar Amount of	Award
250 FRANK OGAWA PLAZA SUITE 3341	4. Contact Person			•	
OAKLAND CA				5. Phone (include area code)	
94612	Jonotha	n Dumas		510 238-7359	
Jdumas@oaklandca.gov	6. Reportii	-		7. Date Reported	
	7/1/2022	- 6/30/2023		09/27/2023	
8. Program Code*	9. Prograr	n Name			
номе	HOME Inve	stment Partners	ship		
Part I: Employment and	d Training (** I	nclude New H	lires in columns E	and F)	
A	В	С	D	E**	F**
Job Category	Number	Number of	% of Aggregate	% of Total Staff	Number of Section
300 Category	of New	New Hires	Number of Staff	Hours for Section	3 Trainees
	Hires	that are Sec.	hours of New Hires	3 Employees and	
CARPENTER	12	3 Residents 0	that are Sec. 3 0.00%	Trainees 0.00%	0
CARPENTER AND RELATED TRADES	4	0	0.00%	0.00%	0
CEMENT MASON	15	0	0.00%	0.00%	0
DRIVER (ON/OFF-HAULING TO/FROM CONSTRUCTION SITE)	3	0	0.00%	0.00%	0
ELECTRICIAN	8	0	0.00%	0.00%	0
ELEVATOR MECHANIC	1	0	0.00%	0.00%	0
IRON WORKER	0	0	0.00%	0.00%	0
IRONWORKER	3	0	0.00%	0.00%	0
LABORER	19	8	0.35%	0.02%	0
LABORER AND RELATED CLASSIFICATIONS	13	0	0.00%	0.00%	0
OPERATING ENGINEER (HEAVY & HIGHWAY WORK)	6	0	0.00%	0.00%	0
PAINTER	11	0	0.00%	0.00%	0
PLASTERER	2	0	0.00%	0.00%	0
PLUMBER	7	0	0.00%	0.00%	0
POWER EQUIPMENT OPERATOR	6	0	0.00%	0.00%	0
RESIDENTIAL SHEET METAL WORKER	1	0	0.00%	0.00%	0
ROOFER	0	0	0.00%	0.00%	0
SHEET METAL WORKER	0	0	0.00%	0.00%	0
SPRINKLER FITTER	0	0	0.00%	0.00%	0
TRUCK DRIVER	2	0	0.00%	0.00%	0
Totals	113	8	6.74%	0.00%	0

CR-60 - ESG 91.520(g) (ESG Recipients only)

ESG Supplement to the CAPER in *e-snaps*For Paperwork Reduction Act

1. Recipient Information—All Recipients Complete

Basic Grant Information

Recipient Name OAKLAND

Organizational DUNS Number 137137977

EIN/TIN Number 946000384

Identify the Field Office SAN FRANCISCO

Identify CoC(s) in which the recipient or subrecipient(s) will provide ESG assistance

ESG Contact Name

Prefix

First Name C'Mone

Middle Name

Last Name Falls

Suffix

Title Acting Manager, Community Homelessness Ser-

vices

ESG Contact Address

Street Address 1 150 Frank H. Ogawa Plaza, Suite 4340

Street Address 2

CityOaklandStateCAZIP Code94612

Phone Number 510.238.6186

Extension 0

Fax Number

Email Address <u>CFalls@oaklandca.gov</u>

ESG Secondary Contact

Prefix

First Name Scott

Last Name Means

Suffix 0

Title Interim Director, Human Services Department

Phone Number 510.238.6137

Extension

Email Address SMeans@oaklandca.gov

2. Reporting Period—All Recipients Complete

Program Year Start Date 07/01/2022

Program Year End Date 06/30/2023

3a. Subrecipient Form - Complete one form for each subrecipient

Subrecipient or Contractor Name Building Futures with Women and Children

City San Leandro

State CA

Zip Code 94577

DUNS Number/UEI 788170355

Is subrecipient a victim services provider Yes

Subrecipient Organization Type 501(c)(3)

ESG Subgrant or Contract Award Amount \$75,600

Subrecipient or Contractor Name East Oakland Community Project

City Oakland

State CA

Zip Code 94621

DUNS Number/UEI 847360567

Is subrecipient a victim services provider No

Subrecipient Organization Type 501(c)(3)

ESG Subgrant or Contract Award Amount \$141,147

Subrecipient or Contractor Name Homeless Action Center

City Oakland

State CA

Zip Code 94612

DUNS Number/UEI 137137977

Is subrecipient a victim services provider No

Subrecipient Organization Type 501(c)(3)

ESG Subgrant or Contract Award Amount \$47,250

Subrecipient or Contractor Name St. Mary's Center

City Oakland

State CA

Zip Code 94608

DUNS Number/UEI X8A9CN6SBY97

Is subrecipient a victim services provider No

Subrecipient Organization Type 501(c)(3)

ESG Subgrant or Contract Award Amount \$52,500

Subrecipient or Contractor Name First Place for Youth

City Oakland

State CA

Zip Code 94612

DUNS Number/UEI KMT6E1MX39Q5

Is subrecipient a victim services provider No

Subrecipient Organization Type 501(c)(3)

ESG Subgrant or Contract Award Amount \$165,488

CR-65 - Persons Assisted-

For persons assisted under ESG during fiscal year 2022/23, please see attached ESG SAGE Report also provided here. The mandatory SAGE Report replaces the CR-65 Section of the CAPE

CR-70 – ESG 91.520(g) - Assistance Provided and Outcomes

10. Shelter Utilization

Number of New Units – Rehabbed	0
Number of New Units – Conversion	0
Total Number of bed - nights available	60,000
Total Number of bed - nights provided	57,777
Capacity Utilization	9660%

Table 24 – Shelter Capacity

11. Project Outcomes Data measured under the performance standards developed in consultation with the CoC(s)

In coordination with the Results Based Accountability (RBA) measures, the Alameda County CoC was developed through a County-wide collaborative process, the City of Oakland has aligned program required outcomes with said RBA measures. Emergency Shelter operators are expected to perform assessments on program participants including Coordinated Entry assessments and needs assessments. Goals for shelter providers include assisting clients with maintaining and increasing income, acquiring, and maintaining health insurance, and applying for relevant benefits. There is an ultimate goal to transition at least 30% of shelter clients into permanent housing. 614 clients were served in emergency shelter this fiscal year, 147 (24%) clients transitioned to permanent housing, and 221 (36%) moved into transitional housing. Based on RBA measures and projected outcomes, actual percentage of clients to transition from shelter to permanent housing is lower than desired. However, the number of transitional housing clients to transition to permanent housing was 457 for FY 2022/23.

CR-75 – Expenditures

11. Expenditures

11a. ESG Expenditures for Homelessness Prevention

	Dollar Amount of Expenditures in Program Year			
	2020/21	2021/22	2022/23	
Expenditures for Rental Assistance				
Expenditures for Housing Relocation and Stabilization Services - Financial Assistance				
Expenditures for Housing Relocation & Stabilization Services - Services				
Expenditures for Homeless Prevention under Emergency Shelter Grants Program				
Subtotal Homelessness Prevention	N/A	N/A	N/A	

Table 25 – ESG Expenditures for Homelessness Prevention

11b. ESG Expenditures for Rapid Re-Housing

Dollar Amount of Expenditures in Program Year				
	2020/21	2021/22	2022/23	
Expenditures for Rental Assistance		\$187,741.12	\$266,645.53	
Expenditures for Housing Relocation and Stabilization Services - Financial Assistance				
Expenditures for Housing Relocation & Stabilization Services - Services		\$	\$	
Expenditures for Homeless Assistance under Emergency Shelter Grants Program		0	0	
Subtotal Rapid Re-Housing	\$0	\$187,741.12	\$266,645.53	

Table 26 – ESG Expenditures for Rapid Re-Housing

11c. ESG Expenditures for Emergency Shelter

	Dollar Amount of Expenditures in Program Year				
	2020/21 2021/22		2022/23		
Essential Services					
Operations		\$140,294.96	\$188,397.00		
Renovation					
Major Rehab					
Conversion					
Subtotal	\$0	\$140,294.96	\$188,397.00		

Table 27 – ESG Expenditures for Emergency Shelter

11d. Other Grant Expenditures

	Dollar Amount of Expenditures in Program Year				
	2020/21	2020/212/23			
Street Outreach	0	\$128,271.72			
HMIS					
Administration	0	\$128,271.72	\$41,954.00		

Table 28 - Other Grant Expenditures

11e. Total ESG Grant Funds

Total ESG Funds Expended	2020/21	2021/22	2022/23
	\$0.00	\$456,307.80	\$496,996.53

Table 29 - Total ESG Funds Expended

11f. Match Source

	2020/21	2021/22	2022/23
Other Non-ESG HUD Funds			
Other Federal Funds			\$405,016
State Government			
Local Government	0	\$653,774	\$150,103
Private Funds			
Other			
Fees			
Program Income			
Total Match Amount	0	\$653,774	\$869,819

Table 30 - Other Funds Expended on Eligible ESG Activities

11g. Total

Total ESG Funds Expended	2020/21	2021/22	2022/23
	\$0.00	\$456,307.80	1,313,332.47

Table 31 - Total Amount of Funds Expended on ESG Activities

CR-80 – APPENDIX

Please select the hyperlinks for each document listed below. IDIS Reports

- 1. Affordable Housing Accomplishment Table FY 2022/23
- 2. PR03 CDBG Summary PR03
- 3. PR23 Accomplishment Reports
 - a. PR23 CDBG and CDBG-CV Summary of Accomplishments
 - b. PR23 HOME Summary of Accomplishments
 - c. PR23 HOME ARP Summary of Accomplishments
- 4. PR26 (A & B) CDBG & CDBG-CV
 - a. CDBG Financial Summary Report- Part A
 - b. <u>CDBG Activity Summary By Selected Grant Part B</u>
 - c. CDBG-CV Financial Statement Report Part C
- 5. PR27 HOME
 - a. Status of HOME Grants
 - b. Status of HOME ARP Grants
- 6. PR 33 HOME Match Liability Report
- 7. PR 91
 - a. **ESG Financial Summary**
 - b. **ESG-CV Financial Summary**
- 8. <u>ESG SAGE REPORT</u>
- 9. HOPWA CAPER
 - a. City HOPWA Report Part I
 - b. City HOPWA Report Part II Alameda County

- c. <u>City HOPWA Report Part III- Contra Costa County</u>
- d. HOPWA Stewardship Forms